





Special beds for special people.





We are KayserBetten EXPERIENCE AND INNOVATION /7/

Children's care beds WHAT DEFINES OUR KAYSER BEDS / 14 /

17

KayserBett TIMMY / 24 /

06

KayserBett

OLAF

/ 40 /

Padding FOR OPTIMAL SECURITY / 74 /

13

6

Sleeping platforms

FOR THE PERFECT

LYING POSITION

/ 92 /

18

4

Accessories CUSTOMISED FOR YOU / 78 /

7

Bespoke products EVERY BED TELLS A STORY / 94 /



Colour choice MY KAYSER BED, MY COLOUR DESIGN / 98 /

19 Environmental protection FOR US ALL AND THE ENVIRONMENT / 102 /

Contact ABOUT US / 104 /

KayserBett IDA & EMMA 1

/ 32 /

05 KayserBett

EMMA 2 / 36 /

07

KayserBett HANNAH / 44 /

10 Playpen / travel cot **BENNY & NILS** / 58 /

KayserBett TOBI / 48 /

KayserBetten CHANGING TABLE / 62 /

KayserBetten THERAPY BENCH / 68 /

KayserBett LOTTE / 52 /





Mattresses and covers FOR EVERY PURPOSE / 90 /

15

Two managing directors - One vision: Torsten Kappenberg and Peter Kayser develop individual products for people with special needs.

EXPERIENCE AND INNOVATION

Special people deserve special beds - Beds that match their individual needs. We at KayserBetten build them!

For children and adolescents with complex health needs or disabilities their bed is not just a place to sleep. It is also a place where they can rest, play or 'recharge their batteries'. Some of these children also spend a lot of time in their bed during the day - be it for therapy or to play. The demands on the cot bed are as special and individual as the people who use it. For more than 35 years, we have been producing innovative cot beds. Comfort, safety and sustainability are the most important factors to consider. We have the desire to find the right solution for every child. No matter whether amendments for beds in slopes, special padding or side furniture made of matching beech wood are on demand. In over 100 different versions, we take into account the the various sizes, heights and col-

We are KayserBetten

ours of our care beds and we also feature motorised height adjustment of the sleeping platforms and adjustability of the lying surface. Both functions make daily care much easier and back-friendly for the people who support the children in everyday life. We design the doors, the entry and exit and the side rails in such a way that all dangers are reduced. In this way, the children's and young people's own motor skills can also develop or improve with a care cot from KayserBetten. Our team of around 50 employees will help you find the ideal model for your very individual circumstances, advise you on the possibilities of cost coverage and are always available to answer questions even after you have purchased a bed from us. We look forward to meet you and to see how we can help you.

/7/



"IT'S THE ENCOUNTERS WITH SPECIAL PEOPLE WHICH MAKE OUR WORK SO FULFILLING."

We are KayserBetten

9

Care cots from KayserBetten offer a space for rest, sleeping and play. Designed and manufactured in the middle of the beautiful Lüneburg Heath, we place great emphasis on sustainability.

/ 10 /



iserBetten

/ 11 /





MANUFACTURING AND QUALITY

Beech wood from sustainably managed forests, traditional carpentry and state-of-theart technology – we have strict criteria to ensure quality of all KayserBetten products: for materials as well as for suppliers and work processes.

0

Sustainable materials

The basic material of all our beds is beech wood. This is a domestic wood from sustainably managed and certified forests. It is extremely durable and stable. And environmental considerations are also a top priority during processing.



Handicraft and innovation

Through careful craftsmanship and the use of high-quality materials, we can guarantee maximum stability, safety and durability. Our production methods combine traditional carpentry with state-of-the-art technology. Here, experience meets innovation.



Regional suppliers

We focus on high and consistent quality standards. It is therefore important to us to promote long-term cooperation with – wherever possible – regional partners. Through the non-profit organisation Bundesvereinigung Lebenshilfe e.V., we involve people with disabilities in the production process.





Our employees

Our employees play a decisive role in the implementation of our corporate goals. We value a positive and healthy working environment. This includes: flexible working hours, training and development opportunities and the promotion of personal development. Children's care beds

OUR BEDS

At KayserBetten there is no such thing as one single bed - each one is as individual as the story of the person who sleeps in it.

Low access, padded interiors, powered functions, high sides etc - these are just a few options available across the range.

We understand that many beds manufactured to 'standard' or 'fixed' specifcations won't meet the needs of the individual user, so we have designed a range which can be adapted according to the needs of the people who use them.

"What motivates us all is to know what we get up for in the morning, and for whom we are building these beds - namely for the children and their families and carers. Children's care beds are a highly emotive product. They are an integral part of the user's home environment and we are accutely aware of our responsibility to get it right" says Managing Director Torsten Kappenberg.

Our beds are available in over 100 basic designs and with countless possible combinations for individual specifications. In many cases, they are required to assist with the safe and effective management of complex health needs and disabilities of children and young people. We ensure the risk of injuries is significantly reduced for very active children. In addition, our care cots are designed to assist parents and carers when addressing healthcare needs, and provide a safe space for rest, play and therapy. We will be happy to guide you through our range in a personal consultation. This also includes accessories, various insert frames and a wide range of colours. In addition to numerous visual and functional aspects, safety is a top priority for all our products. All our beds have to conform to strict DIN standards (page 18), with clearly defined criteria for beds designed for use by children. The differences between adult care beds and those for children

mean it is not permissible to provide a child with an adult care bed.

The suitability of a child care bed must be determined following an assessment and be based on the respective needs of the individual.

We will be happy to advise you on which of our beds is the right one for you.

The attending physician issues a prescription and notes the special features that the childcare bed must have.



You contact us or a medical supply store near you.



will configure your optimal KavserBett with accessories at your home.



will be happy to advise you on details of the configuration.



The medical supply store prepares a estimate, which will be sent to your health insurance company with the request for approval.

Many of our cots and beds will assist with the management of healthcare needs and disabilities.

When are our beds required?

1. existing healthcare need or disability For children with complex health needs or disabilities which prevent them from safely and comfortably using a 'regular' bed or cot.

2. special needs

Commercially available beds do not meet the needs of the child with additional needs - for example, no side rails, access too high for transfers, no powered function to assist carers.

3. supporting healthcare needs

4. costs and benefits

If no less expensive or equally suitable bed is available and where the needs of the individual are met.

/ 15 /

If these four points apply to your child, you are entitled to a care cot from KayserBetten from your statutory health insurance. We will be happy to help you with any questions that may arise and with the approval of your bed.



In the case of approval, the childcare bed shall be delivered and set up by the medical supply store.

Children's care beds



Functional accessories

There is a wide range of functional accessories for all our beds – from various mattresses to bed canopies.

→ Accessories can be found from page 78 onwards

Sleeping platforms

Whether solid wood base or complete adjustability of height, lying surface as well as head elevation – you also have the choice with the sleeping platform.

→ All sleeping platforms can be found from page 92 onwards

Resilience

With a load capacity of up to 150 kg, an adult person can sit in the bed at the same time as the child. Our LOTTE bed is an exception with a maximum load capacity of 100 kg.

/ 17 /

Colour design

Choose one of the following colours for your own personal colour scheme. → You will find all colours from page 98





Use the KayserBetten configurator to design your bed.

 \rightarrow www.kayserbetten.eu

SAFETY AND QUALITY

As a manufacturer of medical devices, we produce our children's care beds in accordance with the basic safety requirements for medical devices of the European Medical Device Regulation (EU) 2017/745 (MDR) and the quality requirements.

We have high standards for the safety and quality of our children's care beds. We are aware of our responsibility and ensure beds:

- avoid pinching and catching points
- use materials that are safe for the user and the environment
- use flame retardant materials
- use lacquered wooden surfaces with hygienic properties that are harmless to health.

Our quality management system, introduced in 2007, guarantees safe and user-friendly children's nursing beds of high quality in compliance with the following requirements:

Medical devices

- DIN EN 50637 Medical electrical equipment Particular requirements for the safety, including essential performance, of medical beds for children.
- DIN EN 60601-2-52 Medical electrical equipment Particular requirements for the safety, including essential performance, of medical beds
- DIN EN 60601-1 Medical electrical equipment Part 1 General specification for safety
- DIN EN 60601-1-11

Requirements for medical electrical equipment and medical electrical systems for medical care in the home environment Compliance with the above standard requirements is verified by Eurofins Product Service GmbH, tested and certified as an accredited testing laboratory and certification body for national and international markets.

Surface

- DIN 68861, 1B Furniture surfaces Part 1: Behaviour under chemical stress
- DIN EN 71 Part 3 Safety of toys
- EN ISO 10993-1:2003 Biological evaluation of medical devices – Biocompatibility

Quality management

- DIN EN 13485 Medical devices- Quality management systems requirements for regulatory purposes
- DIN EN 9001 Quality Management Systems -Requirements
- DIN EN 14001 Environmental Management Systems -Requirements



Safety and quality

/ 19 /

/20/

CHOOSING THE RIGHT BED

To create the perfect bed solution for your child we draw on our experience of over 35 years. We will help you choose a bed that fulfils all your wishes and requirements.

How do I find the right bed for my child? Which type of bed really fits? What accessories do I need? The answer is hardly ever the same because every child is different. Every story is different and each of our beds is just as individual. As a customer, you don't need to know all the possible combinations and options of our beds but only your child's needs for the time being. We take care of the rest. After all, our beds are supposed to do the work for you!

Our team of over 50 experienced and dedicated employees is available for precisely this purpose. In a detailed consultation, we first clarify the basic requirements - for example, how does your child get into bed: Does he or she use a wheelchair? Can he or she crawl? Is a hoist needed? Once these questions have been answered, we obtain information about your child's behaviour: Is he or she very active in bed? Or would you describe it more to be passive? Based on these answers, we already have a rough idea of which KayserBetten models are suitable for you. We then clarify the purpose for which the bed is to be used apart from as a place to sleep, often the bed is also a place for care and therapy and must therefore meet other requirements.

We know it's not always easy to talk about these issues but our experienced staff will guide you through the options in a solution-oriented manner. We want to eliminate the risk of injury, take preventive measures against falls, provide the best possible care and at the same time not forget that we are in your home. The design of the bed also plays a key role in any decision we know that it's important our beds provide the right solution and that both the user and their families are happy with their choice.

"The first priority for all of us is empathy. It is absolutely important that we put ourselves in the position of the families in order to then find the right bed for their child," is how medical product consultant Britta Dettki describes her task - and the role of the experienced team that looks after the KayserBetten service because KayserBetten sees itself not only as a bed manufacturer, but also as an advisory partner at your side.

200 Consultation is key to us delivering a areat service.

→ Contact us now: +49 5163 6595

Alternatively, you can see more information about our products and services online: → www.kayserbetten.eu

WHICH BED SUITS ME?

The table shows you which features the respective bed models have.

	Low entry	High grid protection	Access from 4 sides	Access from 2 sides	Usage with hoist	Care from a wheelchair	Self-entry (from wheel- chair)	Drop-down lattice	Doors
Which bed suits me?	Get in and out independently, less risk of injury	Fall prevention	With a high intensity of care, 2 people can care together from 4 sides.	In case of high care intensity, 2 persons can be cared for together from 2 sides	High brake rollers enable access to the bed with a lift	Parents can easily care for their children from the wheelchair	Self-determined entry (no prevention by lowered grille)	Space-saving	Opening and closing without effort, greater bed heights are possible
TIMMY 1	Х	х	~	х	(✔)	Х	Х	~	×
TIMMY 1 EasyLift	Х	Х	~	х	(•	Х	Х	~	х
TIMMY 1 Teleskop	х	х	~	х	(•	Х	х	~	×
TIMMY 2	х	х	~	×	(••)	Х	х	~	х
IDA	~	х	×	~	(•	 ✓ 	 ✓ 	×	~
EMMA1	~	х	x	<i>✓</i>	(🗸)	✓	✓	х	~
EMMA 2	~	х	х	 	(•	 ✓ 	 ✓ 	~	×
OLAF	~	~	х	(•	(•	Х	 ✓ 	х	~
HANNAH	х	~	х	(••)	(••)	Х	 ✓ 	х	~
ТОВІ	~	~	х	х	Х	Х	 ✓ 	х	х
LOTTE	х	х	х	х	(🗸)	 ✓ 	Х	х	Х

Your matching bed



/ 21 /

 \checkmark = possible (\checkmark) = can be selected optionally \times = not possible



Your matching bed

"Fall prevention, injury avoidance, easy entry and exit – we think of everything so you don't have to."

JENS LÜBBEN Quality management

/23/







KayserBett

TIMMY is the ideal bed for children with complex needs. With 4 drop-down sides, it can also be used as a therapy bench.

Who is TIMMY suitable for?

The KayserBett TIMMY is intended for children with complex care needs. i.e: Tetraspasticity, ICP, muscle hypotonia or tetraparesis. Due to its special construction, the intensive care bed is also suitable for children and adolescents who have restricted mobility or require special care such as ventilation and PEG feeding.

Medical care, therapy and nursing:

The KayserBett TIMMY is available in two versions, which differ in the lattice heights. TIMMY 1 has a height of 65 cm and TIMMY 2 a height of 43 cm. In both versions, all four lattices can be lowered into several positions. This means that nursing procedures can also be carried out from the head and foot sections. KayserBett TIMMY

/ 25 /

Powered height adjustment through the use of an electrically operated sleeping platform provides the optimal ergonomic and safe operating height for therapy. The removable posts as an option allow the use as a therapy bench. Other accessories include hose routing bed posts which are used for ventilation and feeding. As standard, all KayserBetten TIMMY are equipped with 13.5 cm high castors and can therefore be moved easily.

- Simple handling due to four easy-to-operate lowering sides
- Suitable for medical care, therapy and nursing from all sides
- With electric height-adjustable sleeping platform

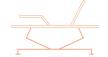
TIMMY is available in two versions with different cot and lying heights.

	Lattice height	Internal dimension	External dimension	Total height	Entry height upper edge of mattress
				plus 7 cm heads	incl. 13.5 cm castors and 10 cm mattress
TIMMY 1	65 cm	140 x 70 cm	158 x 87 cm	132.5 cm	min. 76 cm - max. 116 cm
	65 cm	170 x 90 cm	188 x 107 cm	132.5 cm	min. 76 cm - max. 116 cm
	65 cm	200 x 90 cm	218 x 107 cm	132.5 cm	min. 76 cm - max. 116 cm
	65 cm	200 x 100 cm	218 x 117 cm	132.5 cm	min. 76 cm - max. 116 cm
TIMMY 2	43 cm	140 x 70 cm	158 x 87 cm	98.5 cm	min. 64 cm - max. 104 cm
	43 cm	170 x 90 cm	188 x 107 cm	98.5 cm	min. 64 cm - max. 104 cm
	43 cm	200 x 90 cm	218 x 107 cm	98.5 cm	min. 64 cm - max. 104 cm
	43 cm	200 x 100 cm	218 x 117 cm	98.5 cm	min. 64 cm - max. 104 cm

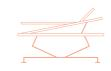
SLEEPING PLATFORMS

TIMMY beds have powered height adjustment allowing carers to provide assistance with reduced risk of injury to themselves.

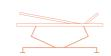
- → All details on the sleeping platforms can be found from page 92 onwards
- → Possible accessories can be found from page 78 onwards



KR5 Height and lying surface adjustable by motor



KR7 Height and head elevation motorised and lying surface manually adjustable



KR6 Height motorised and lying surface manually adjustable



KR8 Height, head elevation and lying surface motor adjustable









KayserBett TIMMY



My TIMMY 2

0

C

لاayserBett المعالي معالي معالي معالي معالي معالي معالي معالي المعالي المعالي المعالي المعالي المعالي المعالي المعالي المعالي المعالي معالي م معالي معالي

TIMMY 1 EasyLift enables easier cot side operation.

TIMMY 1 EasyLift has the same basic design as the TIMMY model. It has easy-to-operate lowering rails on the long sides making it an ideal choice for parents and carers with compromised strength.

Drop-down lattices

After unlocking, the lattices can be moved up or down with very little effort. Counterweights hold the lattices in any position. To lock, the sides can be moved to the next locking point where they simply lock into place. This is achieved by a maintenance-free mechanical system located in the aluminium posts. The aluminium posts are equipped with solid wood heads and inserts made of beech.

- Height-adjustable lattices with no effort
- Suitable for medical care, therapy and nursing from all four sides
- With electric height-adjustable sleeping platform



SPECIFICATION

The KayserBett Timmy 1 EasyLift is available in natural, coloured, transparent or in your colour design. We can optionally fit the EasyLift function on one or two long sides.

	SLEEPING PLATFORMS		Lattice height	Internal dimension	External dimension	Overall height	Entry height upper edge of mattress
	Same options for sleeping platforms as for the TIMMY standard variations.					plus 7 cm heads	incl. 13.5 cm castors and 10 cm mattress
	→ Accessories are listed	TIMMY 1 EasyLift	65 cm	140 x 70 cm	159 x 88.5 cm	134 cm	min. 79 cm - max. 119 cm
	from page 78 onwards		65 cm	170 x 90 cm	189 x 108.5 cm	134 cm	min. 79 cm - max. 119 cm
and the second	My TIMMY 1 EasyLift		65 cm	200 x 90 cm	219 x 108.5 cm	134 cm	min. 79 cm - max. 119 cm
C	Colour combinations freely selectable		65 cm	200 x 100 cm	219 x 118.5 cm	134 cm	min. 79 cm - max. 119 cm

KayserBett TIMMY 1 EasyLift

Effortless lattice operation

Maintenance possible from four sides due to lowering lattices

/ 29 /

KayserBett TIMMY Teleskop

The KayserBett TIMMY Teleskop offers the option of low access and drop-down sides that can be retracted into each other.

Who is TIMMY Teleskop suitable for?

Compared to the other TIMMY versions, the Kayser-Bett TIMMY Teleskop has a lower access height. In addition, there is the option of two telescopic, lowerable lattices. Thus, TIMMY Teleskop is suitable for all those who want to enable independent access whilst still requiring variable height and high sides for safety.

Drop-down lattices.

The lowering lattices can be lowered in several positions after unlocking. When lowering, the upper bars are lowered into the lower hollow metal bars. The transition is smooth and the entire lowering process can be carried out in one movement. This makes the lowering process quick and simple.

- Height-adjustable drop-down lattices
- Designed for children with little/no mobility
- Suitable for medical care, therapy and nursing from two sides
- With electric height-adjustable sleeping platform



SLEEPING PLATFORMS

Same options for sleeping platforms as for the TIMMY standard variations.

→ Accessories are listed from page 78 onwards





SPECIFICATION

The KayserBett Timmy Teleskop is available in the natural finish or in your colour design. We can optionally fit the telescopic function on one or two long sides.

	Lattice height	Internal dimension	External dimension	Overall height	Entry height upper edge of mattress
				plus 7 cm heads	incl. 7.5 cm castors and 10 cm mattress
TIMMY Teleskop	79.5 cm above, 51 cm below	140 x 70 cm	159 x 88.5 cm	128 cm	min. 58 cm - max. 98 cm
	79.5 cm above, 51 cm below	170 x 90 cm	189 x 108.5 cm	128 cm	min. 58 cm - max. 98 cm
	79.5 cm above, 51 cm below	200 x 90 cm	219 x 108.5 cm	128 cm	min. 58 cm - max. 98 cm
	79.5 cm above, 51 cm below	200 x 100 cm	219 x 118.5 cm	128 cm	min. 58 cm - max. 98 cm

KayserBett TIMMY Teleskop

Less space required compared to doors

Maintenance possible from two sides due to lowering lattice

/ 31 /

KayserBett **IDA & EMMA 1**

IDA & EMMA 1 are designed for children with complex needs. They offer a spacious 66 cm underneath the bed.

Who are IDA and EMMA1 suitable for?

The IDA and EMMA1 models are suitable for children and adolescents with complex needs and, because they can be lowered by 66 cm, they also offer optimal care options for wheelchair users. Due to the mixed configuration of rails and acrylic glass panes, children can actively participate in their surroundings.

Medical care, therapy and nursing

IDA has 80 cm high doors, available on one or both long sides. EMMA1 is available with 60 cm high doors - also available on one or both long sides. This prevents more active children from getting in and out of bed without supervision. A special door closing mechanism prevents doors from being opened from the inside.

KayserBett IDA & EMMA I



/33/

- With height adjustment from 45 cm to 105 cm (top edge of mattress), both models are ideal for care and therapy. The bed is accessable underneath so that hoists can also be used. Hose routing posts are available for when ventilation and feeding are required.
- Suitable for less active children
- Flexible height-adjustment up to 60 cm, which enables very low entry and perfect nursing height
- Particularly suitable for wheelchair users (carer / child)
- Constant door height protection when the lying surface is raised
- Possible with optional head rest

The KayserBett IDA is manufactured with 80 cm high doors, EMMA 1 with 60 cm high doors.

	Door height	Inner dimension	Outer dimension	Total height	Entry height upper edge of mattress
				plus 7 cm roofs	incl. 10 cm castors and 10 cm mattress
IDA	80 cm	140 x 70 cm	161.5 x 80 cm	124.5 cm - 184.5 cm	min. 45 cm - max. 105 cm
	80 cm	170 x 90 cm	191.5 x 100 cm	124.5 cm - 184.5 cm	min. 45 cm - max. 105 cm
	80 cm	200 x 90 cm	221.5 x 100 cm	124.5 cm - 184.5 cm	min. 45 cm - max. 105 cm
	80 cm	200 x 100 cm	221.5 x 110 cm	124.5 cm - 184.5 cm	min. 45 cm - max. 105 cm
EMMA 1	60 cm	140 x 70 cm	161.5 x 80 cm	104.5 cm - 164.5 cm	min. 45 cm - max. 105 cm
	60 cm	170 x 90 cm	191.5 x 100 cm	104.5 cm - 164.5 cm	min. 45 cm - max. 105 cm
	60 cm	200 x 90 cm	221.5 x 100 cm	104.5 cm - 164.5 cm	min. 45 cm - max. 105 cm
	60 cm	200 x 100 cm	221.5 x 110 cm	104.5 cm - 164.5 cm	min. 45 cm - max. 105 cm

The lying position of IDA and EMMA1 can be adjusted manually or with powered mechanism in combination with a number of sleeping platform types. Furthermore, the entire bed can be provided with optional head elevation.

- → All details on sleeping platforms can be found from page 92
- → A list of accessories can be found from page 78 onwards



adjustment options



KR3 lying surface motorised adjustable



KR12 Head elevation manually adjustable



KR2 lying surface manually adjustable



KR11 Motorised head support and manually adjustable lying surface



Possible with optional head elevation



IDA







KayserBett IDA & EMMA 1

EMMA 1





coloured



/ 35 /





KayserBett

Thanks to the drop-down lattices and ergonomic height adjustment, EMMA 2 enables carers/parents to provide therapy.

Who is EMMA 2 suitable for?

Similar to IDA and EMMA 1, EMMA 2 is also very well suited for the care of children with complex needs. EMMA 2 offers flexibility and added value, especially if the child is unable to sit up without any help (e.g. due to tetraparesis, tetraspasticity, muscular hypotonia or coma vigil). This model has low-height lowering lattices that protect children from falling out. Due to the mixed configuration of rails and acrylic glass panes, children can actively participate in their surroundings.

Medical care, therapy and nursing

The lattices can be lowered on one or two of the long sides so that quick intervention is possible in an emergency. Thanks to the height adjustment KayserBett EMMA 2

/ 37 /

from 45 cm to 105 cm (top edge of mattress), EMMA 2 is ideal for care and therapy and always offers a comfortable adjustable height. For wheelchair users EMMA 2 offers ideal access due to its 66 cm clearance.

- Suitable for immobile children (who do not stand up on their own) or patients who are unaware of risk
- Flexible height adjustment up to 60 cm
- With lowerable lattices
- Constant side rail protection when the lying surface is raised
- Available with optional head rest
- Suitable for wheelchair users (carer / child)
- Available with one or two drop-down lattices

EMMA 2 is available with either one or two drop-down lattices.

	Lattice height	Internal dimension	External dimension	Overall height	Entry height upper edge of mattress
				plus 7 cm roofs	incl. 10 cm castors and 10 cm mattress
EMMA 2	35 cm	140 x 70 cm	161.5 x 88 cm	104.5 cm - 164.5 cm	min. 45 cm - max. 105 cm
	35 cm	170 x 90 cm	191.5 x 108 cm	104.5 cm - 164.5 cm	min. 45 cm - max. 105 cm
	35 cm	200 x 90 cm	221.5 x 108 cm	104.5 cm - 164.5 cm	min. 45 cm - max. 105 cm
	35 cm	200 x 100 cm	221.5 x 118 cm	104.5 cm - 164.5 cm	min. 45 cm - max. 105 cm

SLEEPING PLATFORM

The lying height of Emma 2 is always electrically adjustable. In addition, the lying surface can be individually adjusted by choosing alternative sleeping platforms to suit the needs of your child.

- → All details on the sleeping platforms can be found from page 92 onwards
- → A list of accessories can be found from page 78 onwards

KRI Simple insert frame without adjustment options

adjustable

KR12 Head elevation manually

adjustable



KR2 lying surface manually adjustable



KR11 Motorised head support and manually adjustable lying surface



Possible with optional head elevation



KayserBett EMMA 2





/ 39 /





KayserBett

For children with pronounced motor skills: KayserBett OLAF with low entry and particularly high height adjustability.

Who is the OLAF suitable for?

KayserBett OLAF is ideal for active children with pronounced motor skills. It is ideal for children who can sit up independently but who also need nursing or therapeutic treatment in bed. It is suitable for children who, despite additional needs, have the motor skills to get in and out of bed by themselves.

Medical care, therapy and nursing:

The range of height adjustment, from 40 cm to 108 cm (22 cm to 108 cm, from upper edge of mattress) offers a safe working height for carers to reduce the risk of injury. The KayserBett OLAF platform can be adjusted to support safe transfers to wheelchairs and walking/standing frames. / 41 /

- Most models have one opening long side with four doors. If you choose the option with a 40 cm entrance, OLAF can also be lowered so that a hoist can be used.
- OLAF is fitted with acrylic glass panes to provide visability and help ensure active participation. The colourful design of this bed helps promote perception and stimulates the child visually.
- Particularly well suited for self-transfers and wheelchair users
- Flexible height-adjustable by 68 cm, which enables very low entry and safe nursing height
- Lying surface infinitely adjustable

OLAF is available in two versions with different door heights and two entry heights each of either 40 cm or 22 cm.

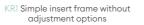
	Door height	Internal dimension	External dimension	Overall height	Entry height upper edge of mattress
			incl. external door lock	plus 7 cm heads and roofs	incl. 10 cm mattress
OLAF 98 22 cm** / 40 cm entry	113.5 cm / 98 cm	140 x 70 cm	157.5 x 82 cm*	130 cm	min. 22 cm / 40 cm - max. 108 cm
		170 x 90 cm	187.5 x 109.7 cm	130 cm	
		200 x 90 cm	217.5 x 109.7 cm	130 cm	
		200 x 100 cm	217.5 x 119.7 cm	130 cm	
OLAF 135 22 cm** / 40 cm entry	135 cm	170 x 90 cm	187.5 x 109.7 cm	152 cm / 167 cm	min. 22 cm / 40 cm - max. 108 cm
		200 x 90 cm	217.5 x 109.7 cm	152 cm / 167 cm	
		200 x 100 cm	217.5 x 119.7 cm	152 cm / 167 cm	

* with 140 x 70 cm internal dimensions no external door safety device available. ** Sleeping platforms KR3 and KR11 only possible in combination with 13.5 cm castors.

SLEEPING PLATFORMS

The lying position of the KayserBett OLAF is always electrically height-adjustable. A sleeping platform is also available with either manual or powered adjustment.

- ightarrow All details on the sleeping platforms available can be found from page 92 onwards
- \rightarrow A list of accessories can be found from page 78 onwards





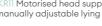


KR3 lying surface motorised adjustable



KR12 Head elevation manually adjustable















manually adjustable lying surface





22 cm entry

/43/





KayserBett **HANNAH**

KayserBett HANNAH creates a safe space for very active children – with side heights up to 170 cm high.

Who is HANNAH suitable for?

KayserBett HANNAH is suitable for children who are very active. It is very robust and constructed to ensure it provides a safe and comfortable space for even the most active children. The Hannah is available with extra high sides for safety whilst providing access for those who, despite additional needs, can transfer independently.

Specifications:

HANNAH is available in four different door heights: 70 cm, 98 cm, 135 cm and 170 cm with four doors on one side (there are options for 8 doors allowing for access from both sides). The sleeping platform /45/

- height adjustment range is from 55 to 95 cm. An external door locking system and additional locking bar prevent the doors from being forced open. If required, the mattress can be supplied with a firmly sewn synthetic leather cover, which provides additional safety.
- Available in four door heights: 70 cm, 98 cm, 135 cm and 170 cm
- Functional accessories, e.g. completely / partially padded interior or complete / partial acrylic glass cover of the rails
- Robust and stable construction
- Particularly suitable for very active children

HANNAH is available in four versions with different door and side heights.

	Door height	Internal dimension	External dimension	Overall height	Entry height upper edge of mattress
			incl. external door lock	plus 7 cm high heads and roofs	incl. 10 cm high mattress
HANNAH 70	70 cm	170 x 90 cm	185 x 101 cm*	119 cm	min. 55 cm - max. 95 cm
		200 x 90 cm	215 x 101 cm*	119 cm	min. 55 cm - max. 95 cm
		200 x 100 cm	215 x 111 cm*	119 cm	min. 55 cm - max. 95 cm
HANNAH 98	98 cm	170 x 90 cm	185 x 108.7 cm	147 cm	min. 55 cm - max. 95 cm
		200 x 90 cm	215 x 108.7 cm	147 cm	min. 55 cm - max. 95 cm
		200 x 100 cm	215 x 118.7 cm	147 cm	min. 55 cm - max. 95 cm
HANNAH 135	135 cm	170 x 90 cm	185 x 108.7 cm	184 cm	min. 55 cm - max. 95 cm
		200 x 90 cm	215 x 108.7 cm	184 cm	min. 55 cm - max. 95 cm
		200 x 100 cm	215 x 118.7 cm	184 cm	min. 55 cm - max. 95 cm
HANNAH 170	170 cm	170 x 90 cm	185 x 108.7 cm	220 cm	min. 55 cm - max. 95 cm
		200 x 90 cm	215 x 108.7 cm	220 cm	min. 55 cm - max. 95 cm
		200 x 100 cm	215 x 118.7 cm	220 cm	min. 55 cm - max. 95 cm

*HANNAH 70 does not have an external door safety device.

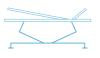


SLEEPING PLATFORM

The Hannah can be supplied with powered, heightadjustable sleeping platforms or with a rigid slatted frame. Solid platforms are available for users displaying challenging behaviours where a powered platform is not required.

- → All details on the sleeping platforms can be found from page 92 onwards
- → A list of accessories can be found from page 78 onwards





KR5 Height and lying surface adjustable by motor KR6 Height motorised and lying surface manually adjustable

/46/

KayserBett HANNAH

/ 47 /

Solid wood floor for high stability

KRI Simple insert frame without adjustment options


KR2 lying surface manually adjustable



KR7 Height and head elevation motorised and lying surface manually adjustable

KR3 lying surface motorised adjustable

KR8 Height, head elevation and lying surface motor adjustable



KayserBett

KayserBett TOBI offers very active and auto-aggressive children a protective place to sleep and rest.

Who is TOBI suitable for?

Our TOBI bed is specially designed for very active and auto-aggressive children. Children with regular outburst of rage, for example intermittent explosive disorder, need a safe place to protect them from harming themselves or anything around them. Exactly for these children our TOBI allows children to completely exhaust themselves physically and then come to rest again. The net absorbs the force of any punches and kicks. Therefore you can observe how your child returns to a relaxed state again. Another plus point is the reduction in noise caused by physical contact. All wooden parts facing inwards are additionally padded so that there is no risk of injury even in the most extreme cases.

Assembly, therapy and care

TOBI is very easy to assemble. The beech frame is built and the net then secured. The bed has a fixed inner height of 175 cm, this gives the children

- enough space to stand up in bed. There is an exit incorporated in one of the sides of the bed. The net, which is also flame retardant, doesn't just make the bed a place to sleep, but gives a very homely, tent-like atmosphere also due to the peepholes incorporated in the sides. Therefore the TOBI bed could turn into a start of new adventures. The elasticated zipper system can withstand extreme forces and prevents opening from the inside. As standard, the bed is supplied with a mattress covered in a heavy duty tarpaulin fabric which ensures the greatest possible protection. A plate is built into the mattress so that it cannot be lifted.
- Available in net colours black and white
- Very easy assembly
- Extremely solid construction
- Suitable for very active and auto-aggressive children
- No self-harm possible

/49/

The colours of the TOBI net are available in white, sand beige and anthracite, together with padding in matching colours.


	Internal dimension	External dimension	Overall height	Entry height upper edge of mattress
				incl. 15 cm mattress
ТОВІ	200 x 100 cm	240 x 116 cm	219 cm	18 cm

NET AND PADDING

/50/

The KayserBett TOBI has a very elastic net so that children can fully enjoy their physical activity. The net is available in white, sand beige and anthracite. All colours are transparent and allow for very good visibility. The padding colours are selected to match the one of the net. All inward facing wooden parts are fully padded so that - even in the most extreme cases - there is no danger of injury.

Net White with padding White



Net Sand Beige with padding Pearl



with padding Light Grey



Mattress plate The mattress has a built-in plate so that it cannot be lifted.

Exit The exit is on one of the long sides of the bed.

KayserBett TOBI

Zip system

withstand extreme wear and tear and prevents opening from the

/ 51 /

Mattress cover

For best possible protection TOBI is being supplied with a mattress covered in tarpaulin material as standard.



KayserBett

LOTTE is a bed for infants and children, specifically designed for use by parents or carers with a physical disability.

Who is LOTTE suitable for?

LOTTE is a bed for children whose parents/carers have a physical disability – primarily wheelchair users. LOTTE enables them to care for infants or small children due to the height adjustment and wheelchair access, the 65 cm high doors provide a safe height for the user.

Structure and special features

With powered height adjustment, the lying surface can be adjusted to the required height (up to 101 cm) at the touch of a button. This enables the parents/ carers to provide support to the child whether they are sitting or standing. The lying surface can be adjusted to enable transfer independently. KayserBett LOTTE

/ 53 /

Doors can be opened and closed easily with the use of just one hand and matching accessories, for example a fabric canopy or a play arch bar, create a safe place of their own for rest and play.

- Easy one-handed operation of the doors
- Back-friendly care sitting and standing
- Low lying height for independent transfers

KayserBett LOTTE dimensions:

	Door height	Internal dimension	External dimension	Overall height	Entry height upper edge of mattress
					incl. 7.5 cm castors and 10 cm mattress
LOTTE With height adjustment	65 cm	140 x 70 cm	162 x 78 cm	103 - 163 cm	min. 41 cm - max. 101 cm

Solid wood floor for high stability and good ventilation

SLEEPING FRAME

LOTTE is supplied with a solid wood floor with ventilation holes.

→ A list of accessories can be found from page 78 onwards

/54/

→ All details can be found from page 92 onwards





Canopy With a cosy fabric canopy over your KayserBett on request.





Leonie —

This is Leonie. Leonie is four years old. Since birth she has had a condition which affects her muscle and nervous system – infantile cerebral palsy. Her shortened tendons in particular meant her family needed to provide care for her whilst in bed: i.e changing bandages at a safe height, but this was not possible in her existing bed. Since the provision of a KayserBett EMMA 1, her parents have found assisting Leonie much easier and it has become an indispensable part of Leonie's bedroom. It is where she plays, where she sleeps, where she is cared for. Leonie can get in and out all by herself and, at night, the doors protect her from falling out and help ensure a good night's sleep for Leonie – and for her parents.

My bedroom



/ 57 /

KayserBetten

TRAVEL COT / PLAYPEN

Travel beds: available for home and away.

Travel cot BENNY

Whether as a travel cot, second cot or playpen whether for at home or anywhere else, with the BENNY travel cot we have created an individual solution that meets all the relevant requirements of a cot for those with additional needs. You select the dimensions: lengths from 140 to 200 cm and widths from 70 to 100 cm including a matching suitcase. The mattress is made to size at no extra charge. You choose which door height (between 80 cm and 120 cm) best suits your child, and in which panels there should be rails or acrylic glass panes. On one short side there is a folding sliding door that can be locked from the outside.

We manufacture the travel cot according to your specifications using the trusted construction

Playpen / travel cot

method of our established care cots which have been tried and tested thousands of times. Our travel beds are made of solid beech wood lightweight but robust.

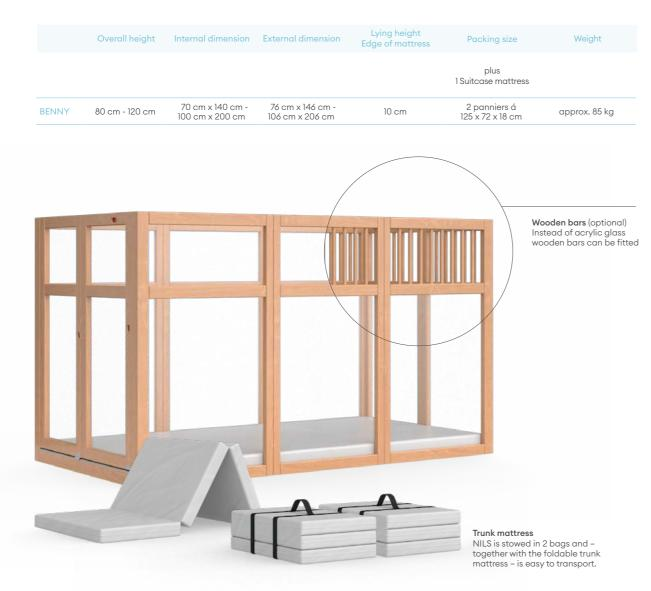
Travel cot NILS

Travel cot NILS is the lighter and therefore more transportable alternative to BENNY. The sides are covered with a robust net with zip-opening access via the long side and one of the short sides. NILS comes with a packing bag and a foldable mattress.

The NILS cot is available in two sizes: 200 x 90 cm and 170 x 90 cm. In both versions, the height is 120 cm. The wooden frame can be optionally coloured and the net is available in black or white. / 59 /

/60/

KayserBett BENNY and NILS dimensions:



SPECIFICATION

KayserBett NILS is avaialble in 2 different sizes with different net colours

	Overall height	Internal dimension	External dimension	Lying height Edge of mattress	Packing size	Weight
					plus 1 Suitcase mattress	
NILS	120 cm	200 x 90 cm	218 x 145 cm	10 cm	1 bag á 125 x 25 x 25 cm	approx. 25 kg
	120 cm	170 x 90 cm	188 x 145 cm	10 cm	1 bag á 125 x 25 x 25 cm	approx. 22 kg

NET COLOURS

The KayserBett NILS is available in net colours White, Sand Beige and Anthracite



White



Sand Beige



Anthracite

Playpen / travel cot

KayserBetten CHANGING TABLE

Height adjustable and numerous storage options - here comes the new KayserBetten changing table.

Have you been looking for the right changing table for your premises for some time? We build all our changing tables to measure. Profit from KayserBetten's 35 years of experience in manufacturing care cots for disabled children. Our changing tables have a 40 cm height adjustment, making them an ideal solution both, at home and also in facilities such as kindergartens, schools or day care facilities. The height adjustment ensures that work is always easy on the back.

0

Q.

0

0

C

H

You can choose the KayserBetten changing table with an upstand, which can also be upholstered as an option. Our changing tables are fitted with castors, allowing for easy cleaning underneath. There is plenty of storage space under the changing table. We can fit either cupboards or drawers

KayserBetten Changing table

providing plenty of storage space for towels, nappies and other utensils. Due to a built-in stop sensor, there is no risk of jamming between the upper part and the lower part. The colour of the changing mat can be selected to your personal preference. And if you have any special requests, don't hesitate to call us. We will find your changing table.

- Large changing table with side borders for more safety
- Storage space under the changing unit (available with and without base cabinet)
- Ergonomic handling due to stepless height adjustment
- Easily accessible by wheelchair

/63/

The changing table is available in three sizes with different number of lower cabinets. The changing table can be made without lower cabinets. It offers more freedom of movement and is especially suitable for wheelchair users.

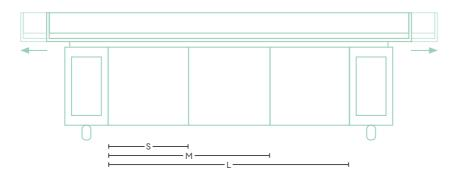
	Depth lying surface	Width / length lying surface	Number of base cabinets	Top edge mattress
				incl. 7.5 cm castors and 3 cm mat
CHANGING TABLE S	80 - 110 cm	100 - 140 cm	1 or without	59 cm
CHANGING TABLE M	80 - 110 cm	145 - 185 cm	2 or without	59 cm
CHANGING TABLE L	80 - 110 cm	190 - 230 cm	3 or without	59 cm

/64/

The changing table is available in three sizes. The smallest changing table can be fitted with one, the middle one with two and the largest with three underbench modules. The different modules can be freely combined and arranged as desired. The drawers and the cabinet offer enough space for storing care utensils. The extendable step is not only back-friendly for the parents or carers, it also

of the children.

MODULAR SYSTEM





Protection through stop sensor Due to a built-in sensor between the unit and the changing mat there is no danger of jamming.



Height adjustable

The changing unit is electrically height-adjustable by 40 cm and thus enables a comfortable and back-friendly changing and care.

Care from the wheelchair used without cabinets and from a wheelchair.

KayserBetten Changing table

The changing table can be is therefore suitable for care


EDGING

In order to secure the children and adolescents laterally our changing tables have an edging of either 15 cm or 25 cm. Optionally the edging can be folded down on one or two sides. This makes it possible to change from several sides or with several people.

STEP

Thanks to the extendable step the child can climb onto the changing table independently. This prevents possible back problems.





KayserBetten Changing table

/ 67 /

KayserBetten **THERAPY BENCH**

Just like children's care beds and changing tables, we also build therapy benches and they are suitable for a wide range of applications.

Physiotherapeutic treatments are carried out both at home, but also in institutions such as integrative kindergartens, care facilities and in physiotherapy practices. All our therapy benches are height-adjustable so that you can work in a way that is easy on your back. Optionally, you can choose to fold down the side sections of our therapy benches. Whether in the head area, in the foot area or also on both sides. Our therapy benches are fitted with castors allowing for both, easy moving about and safe locking into one position. We also offer the possibility to store therapy utensils underneath the lying surface. The therapy benches have an extra wide lying surface to make it easy to perform Bobath or Vojta treatments, for example. The pos-

0

0

C

0

0

KayserBetten Therapy bench

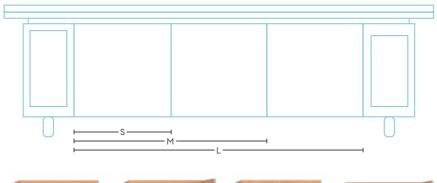
- sibility of choosing the colour of the cover fabric of the mat means that the therapy bench can be optimally adapted to your taste.
- Thanks to a built-in stop sensor, there is no risk of jamming between the top and bottom parts. If you have any further ideas, please contact us - we will be happy to advise you competently and help you.
- Comfortable and safe thanks to extra wide lying surface
- Compact design with ergonomic handling – through stepless height adjustment
- Plenty of storage space under the lying surface (available with and without base cabinet)

/ 69 /

The therapy bench is available in three sizes with different numbers of cabinets. The therapy bench can also be supplied without cabinets. This way, it offers more freedom of movement for the therapist. Optionally, the length of the lying surface can be extended by folding elements.

	Depth lying surface	Width / length lying surface	Number of base cabinets	Top edge mat
				incl. 7.5 cm castors and 3 cm mat
THERAPY BENCH S	80 - 110 cm	100 - 140 cm (1 x 30 cm or 2 x 30 cm extension, only possible for the small basic size 100 cm)	1 or without	61 cm
THERAPY BENCH M	80 - 110 cm	145 - 185 cm (1 x 40 cm or 2 x 40 cm extension, only possible for the small basic size 145 cm)	2 or without	61 cm
THERAPY BENCH L	80 - 110 cm	190 - 230 cm (1 x 40 cm or 2 x 40 cm extension, only possible for the small basic size 190 cm)	3 or without	61 cm

The therapy bench is available in three sizes. The smallest changing table can be fitted with one, the middle one with two and the largest with three underbench modules. The different modules can be freely combined and and arranged as desired. The drawers and the cabinet offer enough space for for storing care utensils. The extendable step is not only back-friendly for the parents or carers, it also promotes the independence of the children.





Protection through stop sensor Thanks to a built-in stop sensor between the body and the changing mat there is no danger of jamming.

40 cm

Choose your favourite colour for the mat → you can find all colours on page 100

/70/

KayserBetten Therapy bench

71

Height adjustable The lying surface can be adjusted in height by 40 cm and thus allows for back-friendly work for the therapist.

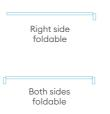
> Freedom of movement The therapy bench can be supplied without cabinets and thus offers freedom of movement.

KayserBetten Therapy bench



EXTENSION OF THE LYING SURFACE BY FOLDABLE ELEMENTS

You can optionally equip our therapy bench with lateral elements in the head and/or foot section. The lying surface is enlarged by 30 or 40 cm with each element.



Left side foldable

Static Lying surface

ADJUSTABLE LYING SURFACE

Many therapies require an adjustment of the head section to make the therapy painless and as individual as possible for the patient.

Adjustable head	
section	

Static lying surface



 \triangle

The therapy bench can either be equipped with foldable elements or with an adjustable head section. The equipment with both functions is technically not possible.

/73/ 13

The right padding of the bed helps to provide a safe environment. Safe sleep for the child means peaceful sleep for the parents.



PADDING FOR OPTIMAL SAFETY

Different padding for different needs: You determine the height, colour, mounting type and material.

Padding in cots and care beds can effectively protect your child from self-injury in the event of uncontrolled motor activity. You have the choice of fitting every one of our beds with padding if required.

Equipment

Whether all four bed sides or only individual segments are padded, you can choose different padding heights and fabrics/ colours: You determine the specification according to your child's individual requirements.



Fastenina

The padding is attached with Velcro and can be easily removed for cleaning. For a permanent fixing, the padding can be mounted on a plate and firmly screwed to the bed frame. For bolted fixing, a firm board (15 mm) and Polylam (15 mm) with artificial leather fabric are used.

Paddina





Fabric

We use Polylam (28 mm) as upholstery fabric. With a sweat and saliva-proof synthetic leather upholstery with zip, hard-wearing backpack nylon "NEVO" or the special robust tarpaulin.

/75/

Choose your favourite colour: \rightarrow all colours can be found on page 98





leatherette

NEVO



Tarpaulin

PADDING OPTIONS

Whether with or without a window cut-out, whether across the top edges or not: there are several options for the style of padding. We will be happy to help you find the right option and can offer advice regarding ventilation/PEG feeding.



Standard padding

We have a number of options for padding styles. You can determine the height of the padding yourself and can choose which fabric is best for your child, selcting their preferred colour from a wide range. If you have special requirements regarding fabric types, please contact us.

HANNAH



Window and door cut-outs

Padding is available with window cut-outs in the door area. These allow visual contact with the child. The window cut-outs are made of Makrolon and acrylic glass. If padding with windows is required, we recommend mounting the padding on a fixed, bolted plate instead of using Velcro.

Ventilation

Sufficient ventilation inside the bed must always be maintained. We will be happy to advise you whether complete padding is necessary, taking into account space requirements in the bedroom - together we will find the best solution for your individual needs.

TIMMY



200

/ 76 /

Padding

Padding for beds with lowerable lattices and adjustable lying surfaces:

To lower the lattices the padding must be removed. To adjust the lying surface the padding can remain in place.

Cross-edge padding

Our edge-spanning padding protects children and young people from injuries on bed edges that could result from uncontrollable movement.

/77/

If you have any questions about padding, please do not hesitate to contact our consultation service.

FOR OPTIMAL CARE

If a bed is not only for your child to sleep in, but also as a place for care and therapy, then the following accessories will make your everyday life easier.

ACCESSORIES - TAILORED FOR YOUR NEEDS

Get the most out of your bed from KayserBetten: discover our practical options in five key areas.

Whether for additional care and therapy options, or more safety functions - or simply for decorative purposes, our accessories make your bed exactly what you want it to be.

For optimal care

Depending on the type of therapy or care your child needs, accessories such as removable posts, a therapy pad or an adjustable changing mat can make your everyday life easier.

For even more safety

Very active children often need individual safety measures. We offer different options such as overclimbing protection, wall brackets, external door protection and much more.

For greater mobility

A number of options are available for raising or getting in and out of a KayserBett. These also help to promote your child's mobility in the safest way.

For the right environment

From canopies to bed drawers: our accessories also offer options for both decorative and practical purposes.

For medical care

If cables and / or tubes are essential these should be managed practically and safely. Our accessories ensure, for example, that they are not trapped in doors or that the function of lowering sides is not compromised.




Removable posts

Accessories

Therapy mat A mulitplex board with foam

/79/



/80/

Accessories




Attachable lattice for EMMA 2 Practical lattice that can be retrofitted when additional protection is needed due to the development of the child's own motor skills.

FOR GREATER MOBILITY

The motor functions of children differ a lot. Therefore, our various entry aids don't just help the child to get in and out of the bed but also help stimulate the child's development.





Accessories



/83/

FOR THE RIGHT ENVIRONMENT

At KayserBetten we always focus on functionality and safety. But ergonomics and design are equally important and we can provide decorative and practical accessories to suit all tastes.



Canopy Within reach: We offer a fabric canopy to decorate the bed. Please note the installation height of approx. 88 cm.

Underbed drawer Lots of storage space:

Lots of storage space: Our underbed drawers are installed on small rolls and can individually be rolled under the bed.



Skids More stability: A fixed alternative to our castors – available for IDA and EMMA.

HANNAH


Accessories

C

Removable wooden frame / As an alternative to the fabric canopy.

/85/

Side table Matching the bed: The side table, for example for medical equipment, is supplied on castors (dimensions: $50 \times 50 \times 70$ cm).



FOR MEDICAL CARE

Depending on the bed model required and the type of condition or disability of the child, our medical care accessories provide maximum functionality.



Accessories

Accessories



AVAILABILITY ACCESSORIES

Most accessories are available across the range but there are some exceptions: The following table provides you with an overview. Can't find the right accessory? Contact us for individual solutions.

	C	Care and	d therap	У	maximum safety												
	Removable Post	Therapy mat	Attachable Changing mat	Bedpost extension	Swing board – additional door lock	External door lock	Climb-over protection (bars)	Climb-over protection (Net)	Climb-over protection (Acrylic)	Rail cover acrylic/ net	Extension lattice	Extension bars	Wall mounting	Tipping-over protection	Leatherette door fastener	Manual Switch box with cable routing	Manual Switch box without cable routing
TIMMY 1	~	~	~	~	х	Х	Х	х	х	~	х	х	~	х	Х	~	~
TIMMY 1 Easy Lift	(•	~	~	~	х	х	х	х	х	~	х	х	~	х	х	~	~
TIMMY Teleskop	~	~	~	~	×	х	х	х	х	(••)	х	х	~	х	х	~	~
TIMMY 2	~	~	~	~	×	х	х	х	х	~	х	х	~	х	х	~	~
IDA	х	~	x	х	~	~	х	х	х	~	х	х	х	х	~	~	~
EMMA1	×	~	×	×	~	~	x	×	×	~	х	x	х	x	~	~	~
EMMA 2	×	~	х	×	x	×	×	×	×	~	~	х	х	x	х	~	~
OLAF	×	~	х	~	~	S ⁴⁾	v 1)	v 1)	v 1)	~	х	х	~	~	~	~	~
HANNAH	х	~	x	~	~	S ⁵⁾	v 1)	V 1)	V 1)	~	х	V ²⁾	~	~	~	~	~
ТОВІ	×	х	х	×	x	×	х	×	х	х	x	х	~	~	х	х	х
LOTTE	х	~	х	×	x	х	х	x	х	~	x	х	х	х	~	~	~
Changing table	×	х	х	×	x	×	х	×	х	х	х	х	х	х	х	х	х
Therapy bench	×	х	x	×	×	х	х	х	х	х	х	х	х	x	х	x	х
Travel bed/ Playpen	×	~	×	х	х	х	х	х	х	~	х	х	~	х	~	x	х

	gree	ater mol	oility		suitab	le envirc	onment	medical care					
	Trapeze bar	Castors	Access support Foam wedge	Canopy	Wooden frame / Canopy	Bed drawers	Side table	Skids	Storage shelf	Hose routing bedposts - lattice	Hose routing bedposts - doors	Infusion holder / Toy bar	
TIMMY 1	~	s	х	~	~	х	~	х	~	~	х	~	
TIMMY 1 Easy Lift	~	s	х	~	~	х	~	х	~	~	х	~	
TIMMY Teleskop	~	s	х	~	~	х	~	x	~	~	х	~	
TIMMY 2	~	s	х	~	~	х	~	х	~	~	х	~	
IDA	~	s	~	~	х	х	~	~	~	х	~	~	
EMMA 1	~	s	~	~	х	х	~	~	~	х	~	~	
EMMA 2	~	s	~	~	х	х	~	~	~	~	х	~	
OLAF	~	~	~	~	х	х	~	х	~	х	~	~	
HANNAH	~	~	~	~	х	√ 3)	~	х	~	х	~	~	
ТОВІ	х	х	~	х	х	х	~	х	х	х	х	х	
LOTTE	х	s	~	~	х	х	~	х	х	х	х	~	
Changing table	х	s	х	х	х	х	~	х	х	х	х	х	
Therapy bench	х	s	х	х	х	х	~	х	х	х	х	х	
Travel bed/ Playpen	х	х	х	х	х	х	х	х	х	х	х	х	

S = standard ✓ = possible (✓) = limited possible × = not possible ¹⁾ available from 135 cm door height ²⁾ available from 170 cm door height ³⁾ without lift ⁴⁾ from 170 cm length ⁵⁾ from 98 cm door



Accessories




/ 89 /



MATTRESSES AND COVERS FOR EVERY PURPOSE

The right mattress and cover for your bed.

/90/ MATTRESSES



KM2 anti-decubitus mattress Mattress core: PU foam RG 35 Height: 12 cm Cover: Jersey inner cover and jersey stretch outer cover Cover washable up to: 60°C The cubes of this special mattress enable optimal redistribution of body weight on a "big surface" to minimise pressure points. At the same time the cube shape allows the necessary exchange of temperature and moisture.




KM3 foam mattress Mattress core: PU foam RG 35 Height: 10 cm Cover: elastic cotton fabric Cover washable up to: 60°C Standard mattress for all sleeping platforms.



KM4 foam mattress with firmly sewn cover Mattress core: PU foam RG 35 Height: 10 cm Cover: leatherette, NEVO or truck tarpaulin fabric Cover can be wiped clean with a damp cloth. The foam mattress has a firmly sewn cover.

COVERS






Incontinence cover Cover: PVC soft film Height: 12 cm Cover washable up to: 95°C The tear-resistant incontinence cover protects the mattress from soiling.

Visco foam pad Material: Visco foam Height: 4 cm Cover washable up to: 60°C The pad reacts to body warmth and body weight with increased pressure redistribution.





KM5 soft foam mattress Mattress core: PU foam RG 28/30 Height: 10 cm Cover: cotton fabric Cover washable up to: 60°C Standard mattress for patients with a low body weight.

KM6 Mattress with edge overlap Mattress core: PU foam RG 35 Height: 10 cm Cover: cotton fabric Cover washable up to: 60°C The overlapping edges extend over the bed surrounds to the side rails.

Mattresses and covers



Use the KayserBetten configurator to configure your personal bed with the matching mattress and cover. \rightarrow kayserbetten.eu

/ 91 /



KM7 cold foam mattress Mattress core: cold foam RG 40 Height: 12 cm Cover: TREVIRA-CS® Cover washable up to: 95°C The breathable cold foam mattress provides optimal ventilation and is body-supporting.

PLATFORMS FOR THE PERFECT SLEEPING POSITION

Choose between 10 different frames, all of which differ in adjustability of individual elements.

Standard dimensions

140 x 70 cm, 170 x 90 cm, 200 x 90 cm, 200 x 100 cm. Some models can be made up to a size of 220 x 160 cm.

Note

The sprung wood frame is curved in the middle. Children with a low weight will be unable to push this platform flat - we recommend contacting us to discuss alternative options.



We will be happy

to advise you on the choice of the right platform. → Telephone: +49 5163 6595



KR8 Height, head elevation and lying surface motor-adjustable



Solid wood floor for high stability and good ventilation

KR1 Simple insert frame without adjustment options





KR3 lying surface motorised adjustable

KR5 Height and lying surface adjustable by motor





KR7 Height and head elevation motorised and lying surface manually adjustable



Sleeping platform



KR2 lying surface manually adjustable





KR6 Height motorised and lying surface manually adjustable





manually adjustable lying surface

KR12 Head elevation manually adjustable

/93/



CUSTOMER EXAMPLES

Sloped roofs, colour design, size, function: about a third of our beds are bespoke – so don't hesitate to contact us if you have a special request. Our department for bespoke products is looking forward to your enquiry!

BESPOKE – EVERY BED TELLS A STORY

Made to measure according to your specifications – we ensure that your KayserBetten bed is individually tailored to your needs.

Ever since we started manufacturing children's care beds, it has always been our goal to be able to provide each child with the appropriate special bed on an individual basis. A high-quality child care bed must be designed in such a way that it compensates for the child's physical limitations as much as possible. This includes safety, functionality and appearance. And a KayserBetten bed should also make everyday life easier for the carers – for example through ergonomic height adjustment.

If we cannot meet your needs with our standard models we can provide bespoke orders. Often it is a question of special sizes: individual solutions are possible by adapting overall dimensions and by providing special door/side heights – we can even supply beds to fit rooms with a sloped ceiling. Every child will get the right care cot from KayserBetten - we ... :

- can offer special sizes both in the basic dimensions as well as the height of the rails
- can make the cot to size for the specific measurements of a room
- can apply design features

200

find a solution for every technical

Advice on customisation Contact us without obligation and tell us what your individual requirements are for your KayserBett. Our employees will advise you and discuss options with you. → Telephone: +49 5163 6595



Installation in a sloped roof Made to measure? No problem! We will be happy to manufacture a bed so that it fits exactly into your home.



All in white Our beds should not just be functional, but can also blend in well with the rest of your interior. Custom-made products



/95/

Care bed special

The Special care bed with motorised height adjustment and head and foot adjustment is perfect as a youth bed.



In your favourite colour We offer a wide range of colours so t

We offer a wide range of colours so that your bed can be made in your favourite colour on request.



We look forward to hearing your personal story and make it our mission to create the perfect bed for your child.

Custom-made products



/ 97 /



ES . **COLOUR OPTIONS**

To ensure that your bed also matches existing home decor you can choose the colour of the finish. There are a total of 27 colours to choose from - at no additional cost

Colours wood varnish



MY BED MY COLOUR DESIGN



Colour choice



/100/

PADDING


For the padding, first choose the fabric, then the colour. You can choose from sweatand saliva-proof leatherette, a hard-wearing nylon – "Nevo", or the particularly robust and resistant tarpaulin fabric.

Colours leatherette leather



Colours tarpaulin Light ivory RAL 1015 Pure white Light grey RAL 7035 Rape yellow RAL 1021 RAL 9010 Cobalt blue Ultramarine blue Gentian blue Light blue RAL 5012 RAL 5013 RAL 5002 RAL 5010 White aluminium Silver grey Dusty grey Graphite grey RAL 9006 RAL 7001 RAL 7037 RAL 7024

Colours Nevo





/101/

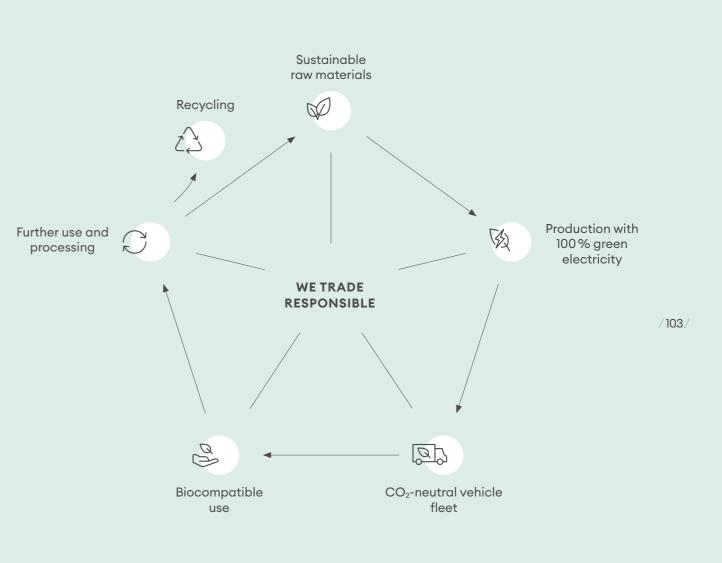
Colour variations in padding and colour design There may be colour deviations in the representation. Please contact us for binding colour samples of individual colours.

FOR US ALL AND THE ENVIRONMENT

Sustainability is a big word – we take it seriously: from the selection of materials through production and beyond.

The protection of our environment and the sustainable use of raw materials are important corporate goals for us. For us, it is not enough to simply comply with the relevant legal regulations. Our responsibility begins with the selection of resources. We only use sustainable and naturally degradable raw materials. The basis of our beds is always beech wood which we obtain from certified sustainable forestry. Our sawdust is processed into wood pellets and then used for heating. With the campaign "One bed – one tree", a tree is planted for every bed sold and we cooperate with the Competence Centre for Organic Agriculture in Lower Saxony. We work closely with our suppliers to make sure they share our efforts when it comes to our environment. We evaluate environmental protection and occupational safety in our audits as well as qualityrelevant processes and develop solutions together, if necessary. We cover our entire electricity requirements with green electricity from 100 % renewable sources. Through targeted measures in our processes and in the raw materials procurement, we are in a position to eliminate our CO_2 emissions almost completely.

Additionally, we have turned app. 4,500 qm of fallow land into a wildflower meadow for bees and have also planted 50 different types of fruit trees. Our passion goes way beyond the manufacturing of our products: the ecological preservation of our home, the Lüneburg Heath.



Environmental



ABOUT US

Healthy corporate culture: A product is only as strong as the team behind it.

Our team

Behind KayserBetten is a team of 50 experienced and dedicated employees who support the managing directors Peter Kayser and Torsten Kappenberg. From consulting and planning to sales and service to production and assembly - different skills are required. All our staff are united by the goal of providing you with the best solution possible.

Come and meet us! We invite you to visit our workshop and office in Dorfmark!

Our working atmosphere

A healthy company culture is very important to us. We offer flexible working hours and support our team with training and further education.

We want everyone working at KayserBetten to enjoy their job. Our company culture is driven by one goal: recognising and fulfilling customer wishes.

Contact

Our advice

Our advice does not only include finding the right care cot that meets all your emotional and functional requirements. We are also here for you once the decision for a care cot from KayserBetten has been made. We will happily advise you when further accessories or spare parts are required - even when a model that was made a long time ago is concerned.

Our service

Despite highest quality wear and tear may lead to necessary repairs. For any repairs on your care cot please contact us. Repairs on one of our care cots are usually worthwhile, even after many years of use.

/105/

OUR SERVICE

An individual product needs individual service. We always take the time to discuss your needs with you – be reassured with an initial consultation by phone or in person, an on-site visit, free sample shipping and much more.

COUNSELLING FOR FAMILIES

Are you looking for an individual bed solution for your child that meets their needs? We have it!

- Advice by telephone or in person
- Recommendations from medical supply stores near you
- Free sample dispatch

/106/ ADVICE FOR MEDICAL SUPPLY STORES

As a medical supply store, do you want certified quality and service for your customers? Talk to us!

- Telephone advice for medical supply store employees and customers.
- On request, complete processing of the offer / consultation with the customer up to delivery and assembly of the bed.
- Personal training and bed inspections at KayserBetten
- Set-up service (removals, STKs and repairs)
- Free sample dispatch
- Advice on communication with health insurance companies
- Assessment of reinsertions
- Free provision of advertising material
- Testing the suitability of disinfectants

ADVICE TO INSTITUTIONS

Are you looking for a reliable partner for whom efficiency, quality and service are more than just words? We are there for you!

- Advice by telephone or in person
- Bed and factory tour at KayserBetten
- Recommendations of medical supply stores near you
- Free sample dispatch
- Testing the suitability of disinfectants



We look forward to your call or visit!

Phone: +49 5163 6595 Fax: +49 5163 2076

Mail: info@kayserbetten.eu www.kayserbetten.eu

KayserBetten Rieper Straße 12 29683 Dorfmark

ALCE OC ADAIN

Legal notice

Publisher: KayserBetten GmbH & Co. KG, Rieper Straße 12, 2 Design and concept: Redeleit und Junker Photographs: Benno Cray Product visualisations: mindstroem Image credits: Adobe Stock, Getty Images Status February 2022 683 Bad Fallingbostel-Dorfmark

