M2

MULTI-TIP SHOWER/COMMODE CHAIRS



 ϵ

WWW.HMN.DK/EN



INDEX

INTRODUCTION	2
253	
STANDARD ON MULTI-TIP	3-4
	5///
M2 MULTI-TIP	5
10/1/1/1/	70-
M2 MULTI-TIP WITH FIRM BACK	6
A PA	
M2 MULTI-TIP BIG	7
M2 MULTI-TIP MINI	8
37. 3	
ACCESSORIES	11-16
TECHNICAL DATA	17-22







Our shower/commode chairs are well known for their elegant design and strong frame. We have many chairs in our range that comes in different sizes and with functions for every need.

This brochure is about our M2 Multi-Tip, which is electrically height and angle adjustable. This is some of the smart features on the chairs:

- Stainless steel frame
- Electric height adjustment is independent of seat angle
- PU foam seats
- Wheels with closed circuit that make them resistant to hair and dirt
- User-friendly features
- A wide range of accessories ensures good customization options for the individual user

Read about our shower/commode chairs in this brochure.



M2 MULTI-TIP

M2 Multi-Tip is equipped with a closed, waterproof electrical system with no visible wires. The power plug can be found under the cover at the front of the chair and plugged directly in for the power outlet—without the use of an external charger.

It is possible to check the remaining power at the battery symbols at the top of the hand control.



The chair can be adjusted independently in seat height tip function. This gives the best opportunity to place the user in the correct position. The adjustable netweave backrest ensures optimal support and the wide range of accessories provide a pleasant experience.

With their low entering height, the users who have the strength can sit down themselves and are not forced to use a lift.

M2 Multi-Tip standard: 50 cm

M2 Multi-Tip Mini: 48 cm

M2 Multi-Tip Big: 55 cm




IDEAL SHOWER/COMMODE WHEN THE WORKING ENVIROMENT IMPROVED

M2 Multi-Tip is the right choice if you want to improve the helpers working environment.

The Multi-Tip chairs is equipped with 125 mm or 150 mm wheels with closed shaft that make them resistant to hair and dirt.

Multi-Tip chairs are as standard equipped with directional fixed wheel which will ease the manoeuvring and secure the working environment for the helper.





As standard equipment, you will receive a comfortable hipstrap for safety and it gives the user a good sense of security.

M2 MULTI-TIP SHOWER/COMMODE CHAR



Multi-Tip is a unique shower/commode chair made to fulfill the demands of the future. The electric adjustment of the height is independent from the tip function. It can handle users up to 150 kg. The horizontal seat height can be adjusted from 53 to 95 cm, and the seat angle can be tipped from -5° forwards to 35° backwards, using the hand control.

With a low entering height at just 50 cm, the users who have the strengt can sit down themselves and are not forced to use a lift. The electric height and tip function is stepless and independently adjustable. The adjustable netweave backrest ensures optimal support and the wide range of accessories provide a pleasant experience.

TECHNICAL DATA	<u> </u>
PAGE 17-18	

USER GUIDE

SPARE PARTS

•	•
M2 MULTI-TIP	
Material	Stainless steel
Wheels	125 mm
Seat width	46 cm
Seat depth	44 cm
Max. User weight	150 kg
Weight of chair	36 kg
Seat height	53-95 cm

MULTI-TIP WITH FIRM BACK SHOWER/COMMODE CHAR

firm back FOR BETTER HYGIENE

STANDARD SEAT, BOXED

Art.no.. 310802-B

HORSESHOE SEAT, BOXED Art.no.. 310803-B

CAN BE DELIVERED ASSEMBLED FOR EXTRA SERVICE CHARGE. USE PRODUCTS ART.NO. + ART.NO. 310363



TECHNICAL DATA PAGE 17-18

USER GUIDE

SPARE PARTS



It is also possible to get the M2 Multi-Tip with a PU backrest instead of the traditional netweave back.

The advantage of the firm back is that the chair is easier to clean and therefore more suitable for re-lending.

Material	Stainless steel
Seat width	46 cm

M2 MULTI-TIP WITH FIRM BACK

Seat depth 44 cm Max. User weight 150 kg Weight of chair 36,3 kg Seat height 53 cm-95 cm

M2 MULTI-TIP BIG SHOWER/COMMODE CHAIRS

M2 Multi-Tip Big CAN HANDLE UP TO 200 KG

HORSESHOE SEAT Art.no. 310804-B

CAN BE DELIVERED ASSEMBLED FOR EXTRA SERVICE CHARGE. USE PRODUCTS ART.NO. + ART.NO. 310363

With our M2 Multi-Tip Big there is room for most users. It can handle users up to 200 kg and has 54 between the armrests. The armrests are fittled with soft PU foam and snap lock.





The features are the same as our normal M2 Multi-Tip, which has a user weight up to 150 kg but there is more space with the Multi-Tip Big. The horizontal seat height can be adjusted from 55 to 101 cm, and the seat angle can be tipped -5° forward to 35° backwards using the hand control.

TECHNICAL DATA PAGE 17-18

USER GUIDE

SPARE PARTS

M2 MULTI-TIP BIG	
Material	Stainless steel
Wheels	150 mm
Seat width	54 cm
Seat depth	44 cm
Max. User weight	200 kg
Weight of chair	40,5 kg
Seat height	55—101 cm

M2 MULTI-TIP MINI SHOWER/COMMODE CHAIRS

M2 Multi-Tip Mini A CHAIR TO GROW IN HORSESHOE SEAT Art.no. 310805-B HORSESHOE SEAT WITH BLUE BARS CAN BE DELIVERED ASSEMBLED Art.no. 310806-B FOR EXTRA SERVICE CHARGE, USE PRODUCTS ART.NO. + ART.NO. 310363 With a low entering height at just 48 cm, the users who have the strength can sit down themselves and are not forced to use a lift. Our M2 Multi-Tip can handle users up to 80 kg and has 33 cm between the armrests. The armrests are equipped with soft PU foam and

M2 Multi-Tip Mini is as standard delivered with magenta lift bars but it is also possible to but the chair with blue lift bars. The chair hasn't got a shell that needs to be replaced as the user grows, but rather a product that is so flexible that it can follow the childs development day by day. There are many accessories available, making it possible to adjust to the user.

TECHNICAL DATA
PAGE 19-20

quick release locks.

USER GUIDE

SPARE PARTS

M2 MULTI-TIP MINI	
Material	Stainless steel
Seat width	46 cm
Seat depth	36,5 cm
Max. User weight	80 kg
Weight of chair	28 kg
Seat height	48 cm-92 cm
Seat	PU foam

M2 MULTI-TIP ACCESSORIES HEADRESTS



Height, depth & width adjustable HEADREST

Standard & Big - Art.no.: 310871

Super Soft height & depth adjustable HEADREST

Art.no.: 310870 - Standard & Big



5

Height & depth adjustable HEADREST, short bar, PU foam

Only for Mini - Art.no. 310244

Height & depth adjustable HEADREST, PU foam

Art.no. 310222 - Only for Mini





Height adjustable HEADREST, PU foam

Only for Mini - Art.no. 310221

Super Soft height & depth adjustable HEADREST, PU foam

Art.no. 310235 - Only for Mini





Super Soft height & depth adjustable HEADREST, short bar, PU foam)

Only for Mini - Art.no. 310243

Super Soft height adjustable HEADREST, PU foam

Art.no. 310236 - Only for Mini



M2 MULTI-TIP ACCESSORIES **ARMRESTS, SIDE SUPPORTS & HIP STRAPS**



ARMRESTS with reduced width

(Don't fits on Mini og Big) (One armrest reduced width with 2,5 cm)

> Right, Art.no.: 310394 Left, Art.no.: 310395

ARMRESTS with increased width

(Don't fits on Mini og Big)

(One armrest gives an increase of 3 cm)

Right, Art.no.: 310391 Left, Art.no.: 310392



ARMRESTS with reduced height (5 cm)

(Don't fits on Mini og Big)

Right, Art.no.: 310397 Left, Art.no.: 310398

Hemi ARMRESTS

Right, Art.no.: 800274 Left, Art.no.: 800273





SIDE SUPPORTS SIDE SUPPORTS to Mini

Right, Art.no.: 310881 Right, Art.no.: 310513 Left, Art.no.: 310882 Left. Art.no.: 310514



Standard & Big, Art.no. 330019 Mini, Art.no. 310515

HIP STRAP w. click

Standard & Big, Art.no. 800404



M2 MULTI-TIP

ACCESSORIES FOOTREST, CALFREST, LEG REST, AMPUTATION SUPPORT & URINE FUNNEL



Height & angle adjustable FOOTRESTS

(Max. 150 kg) Art.no. 313041

Height adjustable FOOTRESTS

(It is from the tip of the seat to the footrest plate)

Standard: Art.no: 310049 (39-51 cm)

Short, Art.no: 310510 (31-41 cm) (To Mini)

Extended, Art.no: 310283 (49-61 cm)

Reinforced, Art.no: 310275 (39-51 cm) (To Big)



CALFREST

Standard & Mini, Art.no. 310226

Big, Art.no. 310233









FOOT REST PLATE

(Max. 150 kg)

Right, Art.no.. 310085 Left Art.no.. 310086

CALF REST

(Max. 150 kg)

Art.no.. 310358

LEG REST with elevation

(Max. 150 kg)

Right, Art.no.. 310053

Left Art.no.. 310054



Right, Art.no. 800343 Left, Art.no. 800344



M2 SPLASH GUARD

Art.no. 148862

To Mini, Art.no. 310517



Art.no. 148861



M2 MULTI-TIP ACCESSORIES SEATS



TOILET SEAT to M2 (Don't fits on Mini & Big) Art.no. 330024

SUPERSOFT GREY FOAM SEAT

With hole, Art.no. 330018 Without hole, Art.no. 330022



SEATPLATE with small hole, black (Don't fits on Mini & Big) Art.no. 800178

WHITE FOAM SEAT

Art.no. 330016



PRESSURE-RELIEF seat
(Don't fits on Mini)
Art.no. 330023

LID to standard seat (Don't fits on Mini & Big)

Art.no. 310341





LID to horseshoe seat Art.no. 310343 Til Mini, Art.no. 800180

M2 MULTI-TIP

ACCESSORIES TORSO SUPPORT, CROSS BAR, COMMODE PAN, **SOFT BACK, SEAT & FULL FOOTPLATES**



TORSO SUPPORT

(Don't fits on Big) Std. Cushion, Art.no. 310245 Std. Cover, Art.no. 310246

TORSO SUPPORT to Mini

Std, Cushion, Art.no. 310247 Std. Cover, Art.no. 310248

CROSS BAR

Standard - Art.no. 310228



Big - Art.no. 310249





COMMODE PAN with lid

Art.no. 310048 To Mini (Without lid), Art.no. 310516

SOFT BACK

(Don't fits on Mini & Big)

Art.no. 310832



Seat with REVERSED OPENING for Multi-Tip

(Don't fits on Mini & Big) Art.no. 310339

FULL FOOTPLATES FOR M2 FODRESTS + NEOPREN

Art.no. 310760, Standard

Art.no. 310761, Neopren Standard

Art.no. 310762, Wide

Art.no. 310763, Neopren Wide

Art.no. 310764, 300 kg El-Tip

Art.no. 310765, Neopren 300 kg El-Tip



M2 MULTI-TIP ACCESSORIES **SEAT SORTIMENT**



LONGER SEAT standard seat (Don't fits on Mini & Big)

Art.no. 310373

SEAT WITH LESS WIDE HOLE, standard seat

(Don't fits on Mini & Big)

Art.no. 310374



SEAT WITH LESS WIDE HOLE, horseshoe seat

(Don't fits on Mini & Big)

Art.no. 310375

LONGER SEAT, horseshoe seat

(Don't fits on Mini & Big)

Art.no. 310376





SEAT WITH LESS WIDE HOLE, standard seat

(Don't fits on Standard & Big)

Art.no. 310370

SEAT WITH LESS WIDE HOLE, horseshoe seat

(Don't fits on Standard & Big)

Art.no. 310371



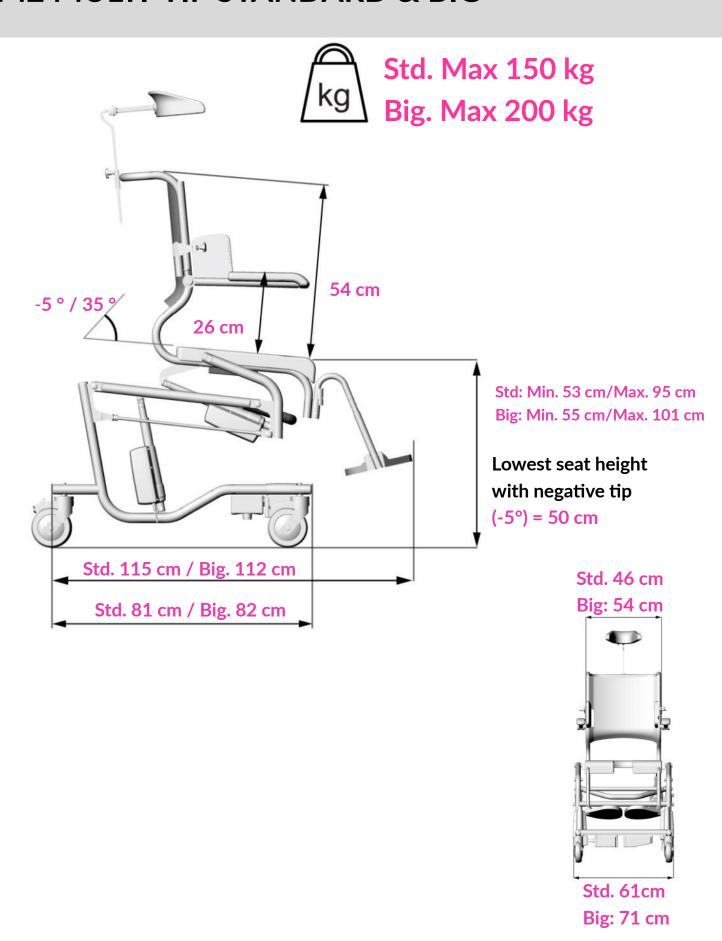


STANDARD SEAT

(Don't fits on Mini & Standard)

Art.no.: 310372

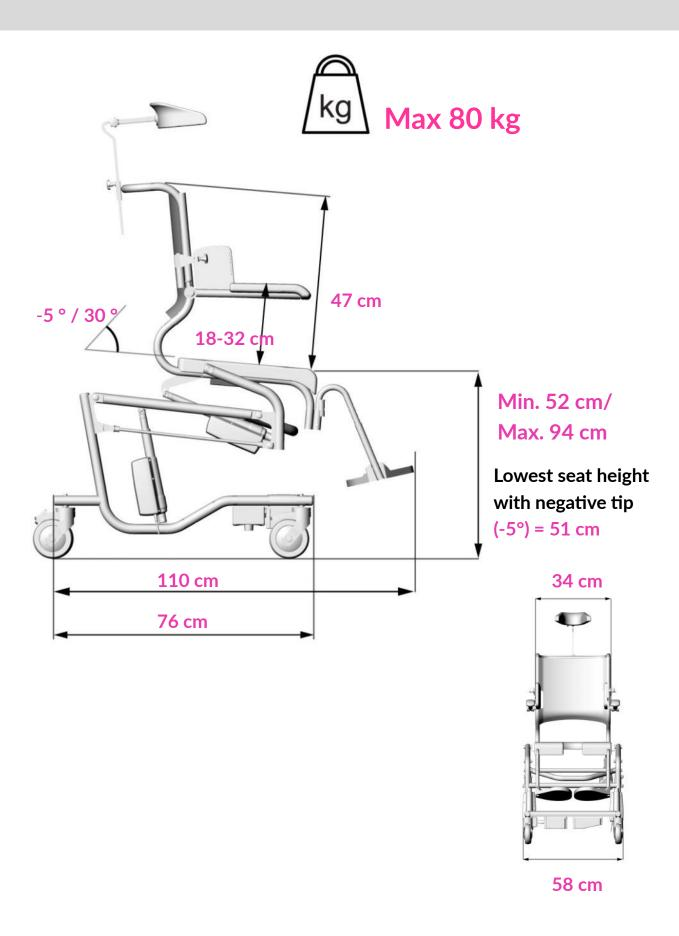
TECHNICAL DATA M2 MULTI-TIP STANDARD & BIG



TECNICAL DATA M2 MULTI-TIP STANDARD & BIG

	M2 MULTI-TIP STANDARD	M2 MULTI-TIP BIG
WEIGHT OF PRODUCTS	WITH NETWEAVE BACK: 36 KG WITH FIRM BACK: 36,3 KG	WITH NETWEAVE BACK: 38 KG
WHEELS	125 MM WHEELS W/GREY RUBBER AND BALL BEARING. DOUBLE ACTING BRAKE ON 3 OF THE WHEELS. THE FOURTH WHEEL IS A DIRECTION FIXED WHEEL.	150 MM WHEELS W/GREY RUBBER AND BALL BEARING. DOUBLE-ACTING BRAKE ON 3 OF THE WHEELS. THE FOURTH WHE- EL IS A DIRECTION FIXED WHEEL.
BACK	NETWEAVE: 45 CM X 43,5 CM. DEPTH ADJUSTMENT UP TO 10 CM WITH 2 BUCKLES. WASHABLE UP TO 80 DEGREES. DO NOT TUMBLE DRY. FIRM BACK: PU FOAM	53 X 43,5 CM. DEPTH ADJUSTMENT UP TO 10 CM WITH 2 BUCKLES. WASHABLE UP TO 80 DEGREES. DO NOT TUMBLE DRY.
FOAM PARTS	SEAT: 4,5 CM ARMREST: 2,5 C	
EL-MOTOR/ BATTERY SYSTEM	CONTINUOUSLY VARIABLE BLOCKABLE ENGINE. BATTERIES CAN NORMALLY OPERATE UP AND DOWN 50+ TIMES BEFORE BEING RECHARGED. EL-TIGHTNESS = IP 66 (DUSTPROOF AND PROTECTED AGAINS WATER BEAMS)	
FRAME/SURFACE	STAINLESS STEEL. PO	DWDER COATED
DESCRIPTION:		ART.NO
M2 MULTI-TIP WITH STANE	DARD SEAT	310800 / 310800-B
M2 MULTI-TIP, WITH HORS	ESHOE SEAT	310801 / 310801-B
M2 MULTI-TIP, WITH STANDARD SEAT, FIRM BACK BOXED 310802-B		310802-B
M2 MULTI-TIP, WITH HORSESHOE SEAT, FIRM BACK BOXED 310803-B		310803-B
M2 MULTI-TIP BIG WITH HO (INCL. PU FOAM ON ARMRE	ORSESHOE SEAT BOXED ESTS AND POSSIBILITY TO USE BUCKET)	310804-В
CAN BE DELIVERED ASSEM USE PRODUCTS ART.NO. +	BLED FOR EXTRA SERVICE CHARGE. ART.NO 310363	310363
ISO-NUMBER	09 12	03

TECHNICAL DATA M2 MULTI-TIP MINI



TECHNICAL DATA M2 MULTI-TIP MINI

SEAT HEIGHTS	APP. 48–92 CM
SEAT ANGLE	-5° FORWARD TO 30° BACKWARDS
SEAT WIDTH	46,5 CM
SEAT DEPTH	37,5 CM
SPACE BETWEEN THE ARMRESTS	34 CM
ARMREST HEIGHTS (MEASURED FROM SEAT)	15,5-28,5 CM
PUSH HANDLES, HEIGHT ADJUSTABLE	8 SETTINGS. THE HEIGHT IS ADJUSTED WITH CLIPS. THE PUSH HANDLES CAN BE ANGLED TO THE SIDE FOR EASIER MENEUVERING.
MAX. HEIGHT	164 CM (WHEN THE CHAIR AND PUSH HANDLES BOTH ARE IN THE TOP POSITION)
CLEARENCE UNDER THE SEAT	APP. 41–157 CM
LENGTH (WITHOUT THE FOOTRESTS)	61 CM
LENGTH	76,5 CM (90 CM WITH FOOTRESTS)
WEIGHT	28 KG
MAX. USER LOAD	80 KG
WHEELS	125 MM WHEEKS W/GREY RUBBER AND BALL BEARING. DOUBLE-ACTING BRAKE ON 3 OF THE WHEELS. THE FOURTH WHEEL IS A DIRECTON CONTROLLED WHEEL
HEIGHT ADJUSTABLE	ELECTRIC
FOAM PARTS	SEAT: 3,5 CM ARMREST: 2,5 CM
BACK	33 X 39 CM. DEPTH ADJUSTMENT UP TO 10 CM WITH 4 BUCKLES. WASHABLE UP TO 80 DEGREES. DO NOT TUMBLE DRY.
SURFACE/METAL	STAINLESS STEEL FRAME, POWDER COATED
EL-MOTOR/BATTERYSYSTEM	CONTINUOUSLY VARIABLE BLOCKABLE ENGINE. SURFACE TREATED METAL. THE BATTERIES CAN NORMALLY OPERATE UP AND DOWN 50+ TIMES BEFORE BEING RECHARGED. EL-TIGHTNESS = IP66 (DUSTPROOF AND PROTECTED AGAINS WATER BEAMS)

DESCRIPTION: .	ART.NO.
M2 MULTI-TIP MINI, HORSESHOE SEAT BOXED	310805-B
M2 MULTI-TIP MINI, HORSESHOE SEAT BOXED WITH BLUE LIFT BARS	310806-B
CAN BE DELIVERED ASSEMBLED FOR EXTRA SERVICE CHARGE. USE PRODUCTS ART.NO. + ART.NO 310363	310363
ISO NR	09 12 03





WWW.HMN.DK/EN