



# Product Catalogue

supporting children and their families for life

seating • changing & showering • therapy • sleeping • desks & tables • toileting & bathing • sensory • standing

# welcome

Since 1986, Smirthwaite has developed and retained its reputation as one of the leading designers & manufacturers of special needs equipment. In that time, we have dedicated ourselves to finding and providing effective solutions that offer significant benefits to babies, children & young adults in their daily lives. Working closely with children, parents, carers and therapists, we have developed a broad range of seating, standing, tables, desks, toileting, bathing, changing, showering, sleeping, therapy and sensory products.

### Innovation in our design

Special needs equipment is often overly complex, difficult to use and expensive to maintain. At Smirthwaite, we believe in well-made, easy to use products that stand the test of time. Through close consultation with leading therapists, parents and end users, we ensure our designs offer numerous clinical benefits whilst maintaining a customer-centric and innovative approach.

## Warranty & Servicing

All of our products come with a two year warranty as standard. An inspection, maintenance, service and repair facility for all Smirthwaite products is available to you, for complete peace of mind. This can be scheduled at a time that is convenient for you.

Call our Customer Services team today on **01626 835552** or e-mail **info@smirthwaite.co.uk** to book your service, inspection or repair.





## Easy to clean

All of our products are easy to clean. For instance, our wooden chairs have anti-microbial properties that ensure surfaces are kept hygienic. This helps to reduce any risk of cross infection and is especially useful in multi-user environments such as nurseries and schools.

All our upholstery is carefully chosen due to its clever material make up that contains antibacterial agents that help against the spread of MRSA, E coli and other bacteria. The Dartex upholstery on our Sleep systems, Juni's and Strato's contains Biostatic (anti-mycotic) coatings and this provides an impenetrable barrier to virus and bacteria.

# contents

# seating

brookfield	5
corner chair	13
felix	15
foxdenton	17
hardrock	19
heathfield	25
hip spica	31
indiGO	33
juni	37
sam	43
samba	45
strato	49
sunni	53
zoomi	55

# desks & tables

desks	59
tables	63

# standing

supro 6	5
whirl 6	9
buddy 7	'1
chi chi 7	1
sta 7	1

# toileting & bathing

bath chair	72
bath corner chair	73
chailey	75
combi	79
potty chair	81

# changing & showering

easi-lift changing

easi-lift showering	85
easi-lift shower fixed	87
easi-lift shower manual	89
hi-riser	91
hi-riser showering	93
mobi changer	95
mobi heavy duty changer	97
mobi showering trolley	99
changing & showering	101

# therapy

conductive edu. packs	102
footrests, steps & bars	103
ladders	104
ladder back chairs	105
plinths & accessories	106
therapy bench & bolster	108
wheely stools	109

# sensory

ball trails	110
body roller & bumper	111
dream swing	111
frames & swings	112
ramp & scooters	115
rocking ball	116
rocking horse	116
rokka	117

# sleeping

little dots	119
snoooooze	121

# added extras

helmets	124
harnesses	127
sandals	128
batteries	128

# brookfield

### **Increased stability**

The Brookfield is a robust chair for children from 2 years old to young adults who require moderate levels of postural support when seated. The Brookfield has a unique moulded back as standard to promote central alignment whilst your child is seated.

# a robust and customisable chair available with a high or low back

## Greater adjustability

The Brookfield offers seat height and depth adjustability. As an additional feature, the back can also be adjusted in height. This allows even greater flexibility and enables the chair to grow with your child. The Brookfield chair comes complete with moulded back, contoured seat, a buckle pelvic strap and height adjustable armrest as standard.

### Perfect for customisation

Each child is unique, which is why the Brookfield has been carefully designed to provide your child with a high level of customisation; this means that the needs of your child are brought to the forefront. By using the chair and the accessories together we can offer a highly tailored solution.



Pictured on a new electic hi-lo base.

## Standard key features



Moulded back



Contoured seat



Buckle pelvic strap



Height adjustable arm rests

#### Brookfield technical data all dimensions in mm unless otherwise stated

0

Please choose your Code from High (HB) or Low (LB) back chair.

Instructional video available online

,							
Code	Size	Seat height*	Width	Seat depth	Back height	Max. user weight (kg)	Product weight (kg)
6569	OLB	205-280	280	210-310	315-415	45	10
6570	OHB	205-280	280	210-310	390-490	45	12
6571	1LB	255-330	325	220-320	365-490	55	12
6572	1HB	255-330	325	220-320	465-585	55	14
6573	2LB	280-380	365	275-385	410-530	65	18
6574	2HB	280-380	365	275-385	495-615	65	20
6575	3LB	345-445	435	355-465	450-590	75	23
6576	3HB	345-445	435	355-465	530-670	75	25
6577	4LB	425-575	435	425-570	505-645	85	28
6578	4HB	425-575	435	425-570	570-710	85	30

The Brookfield chair comes complete with moulded back, contoured seat, a buckle pelvic strap and height adjustable armrest as standard. Available in bariatric sizes up to a user weight of 150kg. Please contact us for further details.

\*Height of chair with contoured seat, the height with a flat seat is 25mm less.

# brookfield optional accessories



**Moulded t-shaped back<sup>1</sup>** CODE BK059, BK061, BK063, BK065 \*BK060, BK062, BK064, BK066 Enables loose contour with the body Positions asymmetric lateral support



Moulded back with cut-out lateral supports<sup>1</sup>

CODE BK019, BK021, BK023, BK025 \*BK020, BK022, BK024, BK026 Enables close contour with the body Positions asymmetric lateral support



**Backrest extension support** CODE HT006 - HT010 Provides back and head support



Flat t-shaped back<sup>1</sup> CODE BK067, BK069, BK071, BK073 \*BK068, BK070, BK072, BK074 Enables asymmetrical position of quick fix supports



# Quick fix lateral supports (pair)<sup>1</sup>

CODE WG004 - WG006 (fixed) WG001 - WG003 (flexi) Tray with cut outs available

# Quick fix pelvic supports (pair)<sup>1</sup>

CODE WG007 Provides additional trunk and hip support



Flat back with cut out for lateral supports<sup>1</sup>

CODE BK035, BK037, BK039, BK041 \*BK036, BK038, BK040, BK042 Positions asymmetric lateral support



Pelvic cushions – single thickness (pair)<sup>2</sup> CODE CS005 - CS045

Provides hip and thigh support Available in various sizes



Fully adjustable back<sup>1</sup> CODE BK083, BK085, BK087, BK089 \*BK084, BK086, BK088, BK090 Facilitates quick fix lateral and pelvic supports



Pelvic cushions – double thickness (pair)<sup>3</sup>

CODE CS050 - CS090

Decrease seat width. Available in various sizes. Supplied loose but can be attached with velcro on request

# brookfield optional accessories



Pelvic wedge cushions (pair)<sup>2</sup>

CODE CS095 - CS126 Provides additional support Available in various sizes



**Pommel** CODE PL010, PL012, PL013 Encourages hip abduction



**4-point pelvic strap<sup>1</sup>** CODE HN070 - HN073 Provides firm contoured support to stabilise hip position Available in sizes 1 - 4



Strap for lateral supports<sup>1</sup> Fixing with a buckle CODE ST020 - ST022 Fixing in velcro CODE ST046 - ST049



Lumbar pad CODE PD007 - PD010 (moulded backs) PD002 - PD05 (flat backs) Maintains pelvic position

Colour Ranges See page 129 for colour options



**Sacral pad** CODE PD018 - PD021 (moulded backs) PD013 - PD016 (flat backs) Assists in maintaining pelvic position

1 Must be factory fitted 2 Available in sizes 75x50mm, 75x62mm, 75x75mm, 100x75mm

# brookfield optional accessories




Independent adjustable footrest

CODE 4187 Portable, height and angle adjustable foot support

Can be used with a variety of products



**Kicking board<sup>1</sup>** CODE KB006 - KB009 Maintains foot position Recommended for a child who wraps feet around chair legs



**Mobile dolly base** CODE DL001 - DL005 Facilitates easy manoeuvrability



**4 glisdomes** CODE GD001 Comes complete with screws to fix under chair leg



**Knee blocks** CODE KN001 Provides knee position Encourages hip abduction




**Tray** CODE TR002 - TR005 Provides trunk support Additionally can be used for activities, playing and feeding



Tray handrail half width CODE HR004

Helps to stabilise upper limbs Additionally can be used to attach toys



**Tray handrail full width** CODE HR001 - HR003 Helps to stabilise upper limbs Additionally can be used to attach toys



Independent adjustable split seat<sup>1</sup>

CODE SE021 - SE024 Accommodates leg length discrepancy Only available with sizes 1 – 4 chairs



**Ski & half footrest** CODE SK007 - SK011 Provides foot support and offers greater stability



**Ski & full footrest** CODE SK018 - SK022 Provides foot support and offers greater stability



**Reversible footboard** CODE FB001 - FB005 Provides foot support Prevents unwanted chair movement



**Folding footrest<sup>1</sup>** CODE FR014 - FR017 Facilities standing transfer Foot plates fold away to the side



Adjustable footrest CODE FR001 - FR004 The sides help to keep feet contained Easy to adjust footrest



**Footplate & straps<sup>2</sup>** CODE FP002 - FP005 Ensures that feet are firmly in position



**Minimum raise mobile base** CODE MB001 - MB004 Facilitates standing transfer Easy manoeuvrability Only available with sizes 1 - 4 chairs



Adjustable height push handle<sup>3</sup>

CODE PH016, PH018, PH020, PH022, PH024 (low back chairs) Adjusts to achieve optimum push position



4 mobile legs with 75mm castors

See page 129 for colour options

CODE LG001 - LG005 Facilities in moving the chair Castors can be locked

🔑 Colour Ranges

1 Must be factory fitted at the time this product is ordered

2 Available on Mobile Dolly Base, Reversible Footboard and Skis with Half & Full Footrest

3 Adjustable height push handle codes for high back chairs PH017, PH019, PH021, PH023, PH025; Also available for fixed height (codes PH030 – PH033)

# brookfield all optional accessories

	Size 0	Size 1	Size 2	Size 3	Size 4
Lower leg & seat accessories	Code	Code	Code	Code	Code
ski & half footrest	SK007	SK008	SK009	SK010	SK011
ski & full footrest	SK018	SK019	SK020	SK021	SK022
reversible footboard	FB001	FB002	FB003	FB004	FB005
adjustable footrest	FR001	FR002	FR003	FR004	FR004
folding footrest	FR014	FR015	FR016	FR017	FR017
footplate and straps <sup>1</sup>	FP002	FP003	FP004	FP005	FP005
independent adjustable footrest	4187	4187	4187	4187	4187
mobile dolly base	DL001	DL002	DL003	DL004	DL005
kicking board	KB006	KB007	KB008	KB009	KB009
knee blocks	KN001	KN001	KN001	KN001	KN001
minimum raise mobile base		MB001	MB002	MB003	MB004
4 glisdomes complete with screws	GD001	GD001	GD001	GD001	GD001
4 mobile legs with 75mm castors	LG001	LG002	LG003	LG004	LG005
Seat accessories					
pommel	PL013	PL010	PL010	PL012	PL012
Tray accessories					
vooden tray	TR072	TR073	TR074	TR005	TR005
quick release plastic tray	TR102	TR103	TR104		
ray handrail full width	HR001	HR002	HR002	HR003	HR003
tray handrail half width	HR004	HR004	HR004	HR004	HR004
tray with wing cutout		TR008	TR009	TR010	TR010
Back accessories					
strap for lateral wings (buckle fixing)		ST020	ST021	ST022	ST022
strap for lateral wings (velcro fixing)		ST046	ST047	ST048	ST049
25mm spacers to reduced depth. low back #	BK001	BK003	BK005	BK007	BK009
25mm spacers to reduced depth. high back #	BK002	BK004	BK006	BK008	BK010
lumbar pad for moulded back	PD007	PD008	PD009	PD010	PD010
lumbar pad for flat back	PD002	PD003	PD004	PD005	PD005
sacral pad for moulded back	PD018	PD019	PD020	PD021	PD021
sacral pad for flat back	PD013	PD014	PD015	PD016	PD016
backrest extension support	HT006	HT007	HT008	HT010	HT010
headrest fully adjustable	HT001	HT002	HT003	HT005	HT005
Other accessories					
our point harness	HN002	HN003	HN003	HN004	HN004
waistcoat harness - small	HN009	HN009	HN009		
waistcoat harness - medium			HN010	HN010	
waistcoat harness - large				HN011	HN011
groin harness	HN039	HN040	HN040	HN041	HN041
adjustable height push handle (low back)	PH016	PH018	PH020	PH022	PH024
adjustable height push handle (high back)	PH017	PH019	PH021	PH023	PH025
ixed height push handle	PH030	PH031	PH032	PH033	PH033
Cushions					
25mm pelvic cushions (pair)	CS005	CS006	CS007	CS008	CS009
38mm pelvic cushions (pair)	CS014	CS015	CS016	CS017	CS018
50mm pelvic cushions (pair)	CS023	CS024	CS025	CS026	CS027
62mm pelvic cushions (pair)	CS032	CS033	CS034	CS035	CS036
75mm pelvic cushions (pair)	CS041	CS042	CS043	CS044	CS045
25+25mm pelvic cushions (pair)	CS050	CS051	CS052	CS053	CS054
38+25mm pelvic cushions (pair)	CS231	CS232	CS233	CS234	CS235
50+25mm pelvic cushions (pair)	CS077	CS078	CS079	CS080	CS081
62+25mm pelvic cushions (pair)	CS086	CS087	CS088	CS089	CS090
75x50mm pelvic wedge (pair)	CS095	CS096	CS097	CS098	CS099
75x62mm pelvic wedge (pair)	CS104	CS105	CS106	CS107	CS108
75x75mm pelvic wedge (pair)	CS113	CS114	CS115	CS116	CS117
75x100mm pelvic wedge (pair)	CS122	CS123	CS124	CS125	CS126

# Must be factory fitted at the time of order

1 Available on mobile dolly base, reversible footboard and skis with full footrest



"I have always found Smirthwaite to be caring. They care about the needs of my clients, they listen to what I need and they care about providing the child with the very best solution"

> Claire, Occupational Therapist South West

# corner chair

floor sitter with high levels of adaptability to develop balance as the child grows



#### Floor level support

Our Corner Chair is ideal for young children from the age of 8 months who need to develop sitting balance. During floor sitting, some children are inclined to fall back or sideways if they overstretch or lose concentration. The pommel at the front is designed to keep legs abducted to promote a stable posture.

Our Corner Chair is designed to provide support at the back and sides of children to improve their sitting balance. This encourages social interaction and allows them to engage in floor-based activities without the risk of falling over.

### Maximum adjustability

The Corner Chair offers high level of adjustability in the back, side angle, side pad, headrest and pommel. This means that the chair can be positioned to suit your child's individual needs whilst also enabling the chair to easily grow with your child.

Corner Chair can be used at higher level when attached to the Ladder (Codes 4373 - 4375). Please see page 104 for details.



# Standard key features



Height and width adjustable headrest



Height and angle adjustable support pads



Adjustable pommel & lapstrap



Optional table tray accessory Ideal for activity work, feeding or playing

#### **Corner Chair technical data**

all dimensions in mm

Code	Size	Height range	Width	Seat depth	Max. user weight (kg)	Product weight (kg)
5501	1	410-520	400	300	85	10
5502	2	520-660	400	300	85	12
5503	3	550-690	450	350	85	14

# Table tray technical data

Code	Size	Height range	Width	Depth	Product weight (kg)
5521	1	130-280	600	600	8
5523	2	345-545	600	600	10



# felix

### **Comfortable learning**

Standard classroom chairs can be uncomfortable for a whole day of learning but the Felix comes with a clever complete seat and back cushion in one. The cushion gives that little extra padding on the seat and back. When a child is comfortable learning becomes more effective. the simple, stackable, wooden school chair with removable covers



#### Simple features

The Felix is stackable - an important feature for any classroom at the end of a working day. The cushions are easily removable and wipeable and come in four vibrant colours: sea green, candy, citrus green and cobalt. The cushions can be easily removed, cleaned, replaced and interchanged with other chairs of the same size.

#### **Classroom chair**

The Felix has been designed as an active classroom armchair. The lateral side armrests not only provide support when sitting but they also facilitate the sit to standing movement and vice-versa. The shape of the seat and back promotes good posture and the design of the chair legs provide stability and prevents tipping.





# Standard key features



#### Felix technical data

all dimensions in mm unless otherwise stated

Size	Seat height	Width	Seat depth	Max user weight (kg)	Product weight (kg)
1	258	290	220	75	6
2	308	330	270	80	8
3	368	370	320	90	10
4	418	410	370	110	12
5	468	450	420	110	14

Colours	Size 1 Codes	Size 2 Codes	Size 3 Codes	Size 4 Codes	Size 5 Codes
sea green	8166	8167	8168	8169	8170
candy	8171	8172	8173	8174	8175
citrus green	8176	8177	8178	8179	8180
cobalt	8181	8182	8183	8184	8185



# foxdenton

### Supportive and inclusive

The Foxdenton is a solid classroom chair for children from 3 years old who require minimal levels of postural support when seated. The appearance of the Foxdenton school chair has been purposely created to ensure your child feels more included in the classroom environment.



for school children with lower postural needs, who want to achieve enhanced independence within the classroom environment

### Adjustable support

Good seating posture starts with stabilising the pelvis. The Foxdenton has simple side supports that can be adjusted to keep your child's pelvis better aligned. A flip-up footrest also enables your child to sit in a more comfortable position.

## **Effective learning**

Playing, communicating, eating and carrying out desk based activities are essential elements of school life. However, for some children these activities become so much harder when they are seated in a standard classroom chair. The Foxdenton provides support when they need it the most.

#### Colours

The following colour options apply. No other options are available.



Foxdenton chair comes with adjustable side supports, flip up footrest and pelvic strap



# Standard key features





Adjustable side supports



Flip-up footrest

#### Foxdenton technical data

all dimensions in mm unless otherwise stated

Code	Size	Seat height	Width	Seat depth	Max user weight (kg)	Product weight (kg)
8011	1	270	120-240	255	20	4
8012	2	320	140-260	285	30	4
8013	3	355	180-310	320	45	5
8014	4	380	200-380	375	70	5
8015	5	440	200-380	375	80	6

Optional Accessories	Size 1 Codes	Size 2 Codes	Size 3 Codes	Size 4 Codes	Size 5 Codes
foot straps	ST033	ST033	ST034	ST034	ST034
backrest thickness 40mm	BK137	BK138	BK139	BK140	BK141
backrest thickness 60mm	BK142	BK143	BK144	BK145	BK146

Please note: the Foxdenton size 4 & 5 must be purchased with the footrest.

# hardrock

### **Robust and durable**

The Hardrock is an extremely durable and robust chair that has been specifically designed for children to young adults who are prone to rock repetitively. The Hardrock provides moderate levels of postural support and is suitable for both school and home environments.

### Tailoring to the child's needs

It can be a challenge to engage children with complex learning difficulties in educational and everyday activities. The Hardrock tackles this issue and offers a positive solution. It provides a safe environment and one that is conducive to learning. an extremely durable chair for children & young adults who are prone to rock

#### **Posture matters**

The Hardrock uses an anti-thrust system and anterior pad to provide secure postural management within clearly defined boundaries. Thoracic supports and stabilisers are available for children who exhibit sideways motion.



# secure postural management within clearly defined boundaries

### Standard key features



Tray & chest pad



Anti thrust cushions



Pelvic strap



Mobile base and push handle standard on size 4 only

Instructional video available online

#### Hardrock technical data all dimensions in mm unless otherwise stated

transporter wheels

Standard Hardrock size 2 & 3 pictured skis, footboard and

Product Max user Width Seat depth Size Seat height **Back height** Code weight (kg) weight (kg) 35 8201 1 220-315 290 230-305 300 50 35 8202 350 390 2 260-410 300-415 60 8203 3 290-440 40 430 370-485 470 70 8204 4 470 400-550 90 50 375-525 575

Sizes 1, 2 & 3 of the Hardrock chair come complete with adjustable armrests, anti-thrust seat cushion, tray, buckle pelvic strap with pad and transporter base (consists of skis with transporter wheels and integrated footboard).

Size 4 of the Hardrock chair comes complete with adjustable armrests, anti-thrust seat cushion, tray, a buckle pelvic strap with pad and mobile base with push handle.



# hardrock optional accessories



**Padded tray insert** (fitted top)<sup>1</sup> CODE TR035 - TR037 Provides comfort and protection



**Padded tray insert<sup>1</sup>** CODE TR031 - TR033 Provides extra comfort and protection Fitted underneath the tray




**Front tray retaining strap<sup>1</sup>** CODE ST053 Secures the tray and keeps the tray in the desired position



Rear tray retaining strap<sup>1</sup> CODE ST054 Secures the tray and keeps the tray in the desired position



**Side tray retaining strap<sup>1</sup>** CODE ST055 Secures the tray and keeps the tray in the desired position



**Trunk supports with** straps<sup>2</sup> CODE SP010 - SP011 Provides additional trunk support



**Footplate & heel huggies** CODE FP017 - FP019 Provides extra foot support Straps and sandals can be added



**Stabilisers<sup>1</sup>** CODE SB001 – SB002 Prevents sideways rocking

**Extended side gables<sup>1</sup>** CODE EG001 - EG002 Keeps child's legs within the chair



**Moulded pelvic support**<sup>2</sup> CODE SP017 - SP019 Provides snug contoured support



**4-point pelvic strap**<sup>1</sup> CODE HN074 - HN076 Firm support to stabilise hip position



Increased height backrest (extra 100mm)<sup>2</sup> CODE BK155 - BK157 Provides extra back support for taller children



**Pommel<sup>1</sup>** CODE PL020 - PL021 Encourages hip abduction



Mobile base with push handle

CODE MB010 - MB012 Enables child to be easily moved whilst seated Comes as standard for size 4 only



Samba style headrest CODE HT014 - HT015

Provides extra support for the head Can be shaped by adjusting the sides Available in sizes 1 & 2


1 Must be factory fitted at time the chair is ordered 2 Available with Slatted and Plain backrests



**Footplate & heel bar** CODE FP017 - FP019 Provides extra foot support Straps and sandals can be added



**Tray handrail full width** CODE GB010 - GB012 Helps child to stabilise upper limb Additionally can be used to attach toys




21

# hardrock all optional accessories

	Size 1	Size 2	Size 3	Size 4
Lower leg accessories	Code	Code	Code	Code
mobile base with push handle	MB010	MB010	MB012	MB012
footplate & heel huggies	FP016	FP017	FP018	FP019
stabilisers #	SB001	SB001	SB002	SB002
extended side gables #	EG001	EG001	EG002	EG002
Seat accessories				
pommel	PL020	PL020	PL021	PL021
4 point pelvic strap #	HN073	HN074	HN075	HN076
increased height backrest (extra 100mm) #	BK154	BK155	BK156	BK157
Tray accessories #				
tray handrail full width	GB009	GB010	GB011	GB012
padded tray insert (fitted top)	TR034	TR035	TR036	TR037
padded tray insert (fitted underneath)	TR030	TR031	TR032	TR033
front tray retaining strap	ST053	ST053	ST053	ST053
rear tray retaining strap	ST054	ST054	ST054	ST054
side tray retaining strap	ST055	ST055	ST055	ST055
Back & head accessories				
moulded pelvic support	SP016	SP017	SP018	SP019
trunk supports with straps	SP010	SP010	SP011	SP011
samba style headrest size 1	HT014	HT014	HT014	HT014
samba style headrest size 2	HT015	HT015	HT015	HT015
Cushions				
25mm pelvic cushions (pair)	CS138	CS139	CS140	CS141
38mm pelvic cushions (pair)	CS142	CS143	CS144	CS145
50mm pelvic cushions (pair)	CS146	CS147	CS148	CS149
62mm pelvic cushions (pair)	CS150	CS151	CS152	CS153
75mm pelvic cushions (pair)	CS154	CS155	CS156	CS157
25+25mm pelvic cushions (pair)	CS210	CS211	CS212	CS213
38+25mm pelvic cushions (pair)	CS221	CS222	CS223	CS224
50+25mm pelvic cushions (pair)	CS214	CS215	CS216	CS217
62+25mm pelvic cushions (pair)	CS218	CS219	CS220	CS221

# Must be factory fitted at time the chair is ordered



# helping children shine

# The perfect start

Heathfield is the perfect starter chair for children from 2 years old to young adults who require minimal levels of postural support when seated. Its unobtrusive design means that it fits well into nursery, school and home environments.

## Meeting your child's needs

The Heathfield and its many accessories work in partnership together to provide support and comfort for your child. We recognise that every child is different and the numerous configurations of the Heathfield will ensure that the chair is tailored to your child's needs. a simple chair with lots of answers. A favourite at school and home

## A natural choice

We believe in wood as a natural material for our chairs. Wood is extremely durable and it holds a contemporary beauty that makes it aesthetically pleasing whilst being environmentally friendly. Our timber comes from sustainable sources and offers thermal properties that make it warm to the touch. Antibacterial agents are added as part of our processing.





Picture shows quick release tray and skis



# Standard key features



### Heathfield technical data

all dimensions	in mm	unless	otherwise stated

Adj Arm Code	Fixed Arm Code	Size	Seat height*	Width	Seat depth	Back height	Max user weight (kg)	Product weight (kg)
6901	6911	1	180-230	240	180-240	250	25	5
6902	6912	2	200-300	280	220-310	280	45	6
6903	6913	3	240-370	325	260-340	320	50	8
6904	6914	4	290-390	365	320-400	365	60	16
6905	6915	5	325-425	435	370-460	420	70	20
6906	6916	6	395-545	435	450-550	420	85	24

The Heathfield chair comes complete with a buckle pelvic strap.

The chair is available with fixed arms or adjustable arms. You can also choose from a contoured or flat seat.

\* Height of chair with contoured seat. The height with a flat seat is 25mm less






**Skis** CODE SK001 - SK006 Provides greater stability



**Reversible footboard** CODE FB006 - FB011 Foot support that prevents unwanted chair movement



**Footplate & straps<sup>1</sup>** CODE FP001 - FP005 Ensures feet are firmly in position



**Mobile dolly base** CODE DL006 - DL011 Enables easy manoeuvrability



**Tray<sup>2</sup>** CODE TR071 - TR074 & TR005 Promotes trunk support and can be used for activities, playing and feeding



**Quick release tray<sup>2</sup>** CODE TR101 - TR104 The tray comes in white and only available on chairs sizes 1-4



**Ski & half footrest** CODE SK012 - SK017 Provides foot support and offers greater stability



**Ski & full footrest** CODE SK023 - SK028 Provides foot support and offers greater stability



Adjustable footrest CODE FR005 - FR009 Easy to adjust footrest The sides of the footrest help to keep feet within the chair

<sup>1</sup> Available on mobile dolly base, reversible footboard and skis with full footrest

<sup>2</sup> Heathfield chair sizes 1 & 2 must have a suitable stabiliser e.g. footrest/dolly/skis in order to accommodate tray



# Independent adjustable footrest

CODE 4187

Portable, height and angle adjustable Solid support for the feet Can be used with a variety of products



**Kicking board<sup>1</sup>** CODE KB001 - KB005 Maintains foot position Recommended for a child who wraps feet around chair legs



**Minimum raise mobile base** CODE MB005 - MB008 Facilities standing transfer Easy to move Only available with sizes 3 – 6 chairs



**Tray handrail full width** CODE HR001 - HR003 Helps to stabilise upper limbs Additionally can be used to attach toys



Knee blocks<sup>2</sup> CODE KN001 Maintains knee position Encourages hip abduction Only available with sizes 3 - 6 chairs



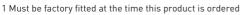
**Pommel** CODE PL001 - PL002 or PL013 -PL014 Encourages hip abduction



Independent adjustable split seat<sup>1</sup>

CODE SE031 - SE034

Accommodates leg length discrepancy Only available with sizes 3 – 6 chairs



2 Available on Mobile dolly base, Reversible footboard and Skis with half & full footrest

3 Heathfield chair sizes 1 & 2 must have a suitable stabiliser e.g. Footrest/Dolly/Skis in order to accommodate Tray.



**Lumbar pad** PD001 - PD005 Maintains pelvic position



Higher backrest in lieu of standard

CODE BK170 - BK174 Provides extra support to the back when required



**Sacral pad** CODE PD012 - PD016 Assists in maintaining pelvic position



Pelvic cushions – double thickness (pair)<sup>1</sup> CODE CS050 - CS090 Decreases seat width

Available in various sizes



**Pelvic cushions – single thickness (pair)**<sup>2</sup> CODE CS005 - CS045 Provides hip and thigh support Available in various sizes



Pelvic wedge cushions (pair)<sup>3</sup>

CODE CS095 - CS126 Provides additional support Available in various sizes



Adjustable height push handle (also available in fixed height\*)<sup>4</sup> CODE PH010 - PH015 \*CODE PH004 - PH009

Adjusts to achieve optimum push position. To be used in conjunction with a Mobile dolly base or Minimum raise mobile base



**4 glisdomes** CODE GD001 (pictured on Brookfield) Comes complete with screws to fix under chair leg

 Available in sizes 25+25mm, 38+25mm, 50+25mm & 62+25mm, for adjustable arms only 2 Available in size 25mm, 38mm, 50mm, 62mm & 75mm, for adjustable arms only 3 Available in sizes 75x50mm, 75x62mm, 75x75mm, 100x75mm, for adjustable arms only 4 Suitable only for Heathfield ordered with adjustable arms

# heathfield all optional accessories

	Size 1	Size 2	Size 3	Size 4	Size 5	Size 6
Lower leg & seat accessories	Code	Code	Code	Code	Code	Code
skis	SK001	SK002	SK003	SK004	SK005	SK006
ski & half footrest	SK012	SK013	SK014	SK015	SK016	SK017
ski & full footrest	SK023	SK024	SK025	SK026	SK027	SK028
reversible footboard	FB006	FB007	FB008	FB009	FB010	FB011
adjustable footrest	FR005	FR006	FR007	FR008	FR009	FR009
independent adjustable footrest	4187	4187	4187	4187	4187	4187
kicking board	KB001	KB002	KB003	KB004	KB005	KB005
mobile dolly base	DL006	DL007	DL008	DL009	DL010	DL011
minimum raise mobile base			MB005	MB006	MB007	MB008
footplate and straps <sup>1</sup>	FP001	FP002	FP003	FP004	FP005	FP005
knee blocks	KN001	KN001	KN001	KN001		
pommel	PL001	PL002	PL013	PL014	PL014	PL014
independent adjustable split seat #			SE031	SE032	SE033	SE034
4 glisdomes complete with screws	GD001	GD001	GD001	GD001	GD001	GD001
Tray accessories						
quick release tray	TR101	TR102	TR103	TR104		
wooden tray	TR071	TR072	TR073	TR074	TR005	TR005
tray handrail full width	HR001	HR001	HR002	HR002	HR003	HR003
tray handrail half width	HR004	HR004	HR004	HR004	HR004	HR004
Back accessories						
higher backrest in lieu of standard #	BK170	BK171	BK172	BK173	BK174	BK174
Cushions (for adjustable arm chairs only)						
25mm pelvic cushions (pair)	CS005	CS005	CS006	CS007	CS008	CS009
38mm pelvic cushions (pair)	CS014	CS014	CS015	CS016	CS017	CS018
50mm pelvic cushions (pair)	CS023	CS023	CS024	CS025	CS026	CS027
62mm pelvic cushions (pair)	CS032	CS032	CS033	CS034	CS035	CS036
75mm pelvic cushions (pair)	CS041	CS041	CS042	CS043	CS044	CS045
25 + 25mm pelvic cushion (pair)	CS050	CS050	CS051	CS052	CS053	CS05
38 + 25mm pelvic cushion (pair)	CS230	CS231	CS232	CS233	CS234	CS235
50 + 25mm pelvic cushion (pair)	CS077	CS077	CS078	CS079	CS080	CS081
62 + 25mm pelvic cushion (pair)	CS086	CS086	CS087	CS088	CS089	CS090
75 + 50mm pelvic wedge cushion (pair)	CS095	CS095	CS096	CS097	CS098	CS099
75 + 62mm pelvic wedge cushion (pair)	CS104	CS104	CS105	CS106	CS107	CS108
75 + 75mm pelvic wedge cushion (pair)	CS113	CS113	CS114	CS115	CS116	CS117
75 + 100mm pelvic wedge cushions (pair)	CS122	CS122	CS123	CS124	CS125	CS126
Other accessories						
groin harness	HN039	HN039	HN040	HN040	HN041	HN041
four point harness	HN001	HN002	HN003	HN003	HN004	HN004
waistcoat harness	HN009	HN009	HN010	HN010	HN011	HN011
adjustable height push handle	PH010	PH011	PH012	PH013	PH014	PH015
fixed height push handle	PH004	PH005	PH006	PH007	PH008	PH009

# Must be factory fitted at the time of order

1 Available on mobile dolly base, reversible footboard and skis with full footrest



# hip spica

### Support and comfort

Our range of Hip Spica chairs has been specifically designed for children from the age of 8 months old who are in plaster casts following hip surgery and require supportive seating.

## Multi-Adjustable Hip Spica chair

This chair is available in three sizes and is ideal for children from 18 months old to young adults. It is designed for children using leg abduction splints. The front section of the chair has a storage area and easily separates from the seat for access. The back also fully reclines to achieve a more comfortable position. The chair comes complete with pelvic strap, shoulder harness and tray.

## Portable Hip Spica chair

The Portable Hip Spica features a new slimline design and can easily be dismantled so that it is simple to transport. Suitable for children aged from eight months to three years old. It is supplied with a 5-point harness and quick release tray as standard.

#### Rental scheme is available, contact us for details.



# for children in hip spica casts helping to make life easier

#### Multi-adjustable Hip Spica chair



## **STEPS Hip Spica chair**

This chair has been designed in collaboration with STEPS. STEPS is a national charity supporting children affected by clubfoot, hip dysplasia and other lower limb conditions.

The chair comes complete with pelvic strap, shoulder harness and tray. Shown on page 31.

#### **Standard Colours**









## Standard key features



STEPS harness



Tray (shown on STEPS)



Multi-adjustable detachable tray section



Portable Hip Plaster seat area

Multi-Adjustable Hip Spica chair technical data					<b>I</b> nstruc	ctional video av	vailable online
Code	Size	Length	Seat height	Back height	Tray size	Max user weight (kg)	Product weight (kg)
5585	1	1000	400-560	370-660	760 x 600	85	80
5586	2	1000	400-560	450-750	760 x 600	85	81
5587	3	1000	400-560	550-850	760 x 600	85	82

# STEPS Hip Spica chair technical data all dimensions in mm

Code	Size	Length	Seat height	Back height	Tray size	Max user weight (kg)	Product weight (kg)
5580	1	800	410-510	300-400	650 x 600	85	78

#### Portable Hip Spica chair technical data all dimensions in mm

Code	Size	Seat height	Width	Footprint	Tray size	Max user weight (kg)	Product weight (kg)
5596	1	210-360	210-360	560 x 660	550 x440	25	10

# indiGO



## Social integration

IndiGO is a smart and stylish chair, ideal for use by teenagers both at school and at home. While delivering the necessary comfort and postural support through its discreet built-in thoracics and lumbar prompt, the chair is also designed to integrate seamlessly into any classroom environment.

## **Promoting independence**

IndiGO has been designed for teenagers with mild to moderate postural needs, who want to achieve enhanced independence from their chair. The user operated brake, for instance, puts the user in control of applying and releasing the brakes without needing assistance instantly giving them a sense of independence.

The brake can be fitted on either the left hand or right hand side.

### **Customisable solution**

IndiGO is customisable, in either black or blue and either size 4 or size 5, to the needs of the user. For children with moderate needs, we offer a range of accessories that promote correct seating posture. A full range of accessories can be found on page 34-35. The chair has been designed with both the therapist's and the child's needs in mind. All adjustments can be made easily and mostly without tools.

# for older children in school or college

designed for teenagers with mild to moderate postural needs, who want to achieve enhanced independence

### Choice of base and back

IndiGO now has the option of an electric hi-lo base (as pictured below and right), making height adjustments simple and easy.

IndiGO has two available back sizes: a low back and a high back. The low back has been designed with social integration in mind and is best suited to a child with mild needs. The high back is more appropriate for a child who may need a harness or extra physical support.

> New Feature! The indiGo is now available on an electric hi-lo base



Pictured: indiGO on an optional electric hi-lo base with a flip-up footrest



Pictured: an indiGO on an optional electric hi-lo base with a flip-up footrest

#### indiGO technical data

all dimensions in mm unless otherwise stated / see following page for chair product codes

Measurement	Size 4	Size 5	Size 6	
Seat height from floor	490 - 650	490 - 650	490 - 650	
Seat height from floor (hi-lo base)	510 - 760	510 - 760	510 - 760	
Seat depth	340 - 420	390 - 470	440 - 520	
Seat width	440	490	490	
Seat angle (prone - supine)	87 - 100	87 - 100	87 - 100	
Back angle (prone - supine)	90 - 105	90 - 105	90 - 105	
Low back height	420 - 500	420 - 500	420 - 500	
High back height	560 - 640	560 - 640	560 - 640	
Headrest height from top of the backrest	100 - 200	100 - 200	100 - 200	
Armrest height	190 - 250	190 - 250	190 - 250	
Seat to footrest	340 - 490	340 - 490	340 - 490	
Footprint	900 x 740	900 x 740	900 x 740	
Max user weight (kg)	100	100	100	
Product weight (kg)	27	30	30	
	Size 4 product codes	Size 5 product codes	Size 6 product codes	

standard seat & low back - black	11114	11115	11116
standard seat & low back - blue	11124	11125	11126
standard seat & high back - black	11214	11215	11216
standard seat & high back - blue	11224	11225	11226
standard seat & low back - black hi-lo	11134	11135	11136
standard seat & low back - blue hi-lo	11234	11235	11236
standard seat & high back - black hi-lo	11144	11145	11146
standard seat & high back - blue hi-lo	11244	11245	11246

## Standard key features

#### Lumbar support

IndiGO's adjustable lumbar prompt allows the therapist to change the shape of the seat back in this region and provide a more comfortable position for the user.

#### Flip away armrest

The armrests are height adjustable and can also flip away when they are not needed. This is particularly beneficial when self-transferring from one chair to another.

#### **Contoured seat**

The keystone to posture management is the pelvis and IndiGO's contoured seat helps to ensure that it is correctly positioned.

#### Thoracic support

The thoracic supports are adjustable, with an allen key, to give the user just the amount of support they need. The lumbar is the region of the spine between the diaphragm and the pelvis, which supports the most body weight and is the most flexible.





**Flip-up footrest** CODE FR055 Flips up independently Height adjustable



**Flat headrest** CODE HT026 Provides extra head support Height, angle, depth adjustable



**Multi-grip headrest** CODE HT027 Can be shaped by adjusting the sides Height, angle, depth adjustable



**Pommel** CODE PL035 Encourages hip abduction



# indiGO all optional accessories

Accessories	Size 4 Code	Size 5 Code	Size 6 Code
flip-up footrest	FR055	FR055	FR055
pommel	PL035	PL035	PL035
flat headrest	HT026	HT026	HT026
multi-grip headrest	HT027	HT027	HT027
indiGO teenage harness *	HN243	HN243	HN243
indiGO teenage harness with the zip *	HN244	HN244	HN244
*high back only			
Office Version indiGO	Size 4 Code	Size 5 Code	Size 6 Code
office version low back	12114	12115	12116
office version high back	12214	12215	12216

indiGO comes with two options of back; you can choose from a high or a low back. indiGO comes complete with pelvic lap strap, flip away armrests and user operated brakes. You can also choose from two colours: black or blue.







#### **Numerous benefits**

Whether in the classroom, nursery, or at home, better posture whilst seated creates a more positive experience for your child; fine motor skills develop, confidence increases and the ability to engage and learn becomes easier. The Juni comes in three vibrant colours and the contemporary appeal helps to promote social inclusion.

### Posture at its foundation

Juni's seat and backrest both provide unique contouring. This promotes better posture, gives higher levels of comfort and helps your child feel more secure and stable in the Juni. It is our vibrant chair for children who require minimal levels of postural support when seated.

#### Highly adjustable

We understand that your child's needs change during each stage of growth and development. Seat height and depth as well as armrest height can all be easily adjusted. The backrest can be reclined by 5° increments (from 95° to 105°), whilst it also features an unique built-in lumbar support. our vibrant chair providing unique contouring, for mild to moderate postural support from 18mths old













Angle adjustable back rest



Adjustable lumbar support



Easy leg adjustments



Lap strap

The Juni chair comes with contoured seat and backrest, built-in lumbar support, pelvic lap strap, height and depth adjustable seat, height adjustable armrests as well as angle adjustable backrest as standard.



#### Juni technical data

all dimensions in mm unless otherwise stated

Size	1	2	3	4
Height	160-220	200-280	240-340	300-400
Width	240	280	325	365
Depth	180-240	220-300	260-360	320-420
Back height	260	290	325	400
Back angle (°)	95/100/105	95/100/105	95/100/105	95/100/105
Max user weight (kg)	30	40	50	60
Product weight (kg)	4	6	8	10
Colour options		Co	des	
Red	16011	16012	16013	16014
Lime	16021	16022	16023	16024
Blue	16031	16032	16033	16034

Instructional video available online





**Skis** CODE SK101 - SK104 Helps to stabilise and prevent chair movements



**Sliding footrest<sup>2</sup>** CODE DL111 - DL114 Provides foot support Slides backwards to give clearance to facilitate standing transfer



**Side support cushions<sup>3</sup>** Provides hip and thigh support Available in 25mm and 50mm



**Ski & footboard<sup>1</sup>** CODE SK111 - SK114 Provides foot support and offers greater stability



**Quick release tray** Patent applied for CODE TR101 - TR104 The tray is available in white



**Footrest** CODE FR051 - FR054 Available in 4 sizes



**Mobile skis** CODE DL101 - DL104 Gives clearance to facilitate standing transfer



Height adjustable push handle

CODE PH101 - PH104 Adjusts to achieve optimum push position



**4-point harness<sup>3</sup>** Provides trunk support Available in 3 colours & 4 sizes



**Pommel** Code PL111 - PL132 Encourages hip abduction

1 Raisers are also available in either 12mm (CODE: RA049 – RA052) or 24mm (CODE: RA045 – RA048)

 $2\ {\rm Sliding}\ {\rm footrest}\ {\rm can\ only}\ {\rm be\ used}\ {\rm in\ conjunction}\ {\rm with\ the\ mobile\ skis}$ 

3 Codes vary depending on the colour and size; please contact us directly or see our price list for all codes

# **juni** all optional accessories

	Size 1	Size 2	Size 3	Size 4
Lower leg & seat accessories	Code	Code	Code	Code
skis	SK101	SK102	SK103	SK104
mobile skis	DL101	DL102	DL103	DL104
skis & footboard	SK111	SK112	SK113	SK114
sliding footrest (for use with mobile skis)	DL111	DL112	DL113	DL114
height adjustable push handle	PH101	PH102	PH103	PH104
juni footrest	FR051	FR052	FR053	FR054
juni extended outriggers	LG153	LG154	LG155	
pommel - red	PL111	PL111	PL111	PL112
pommel - lime	PL121	PL121	PL121	PL122
pommel - blue	PL131	PL131	PL131	PL132
Tray accessories				
quick release tray	TR101	TR102	TR103	TR104
Cushions				
25mm side support cushions - red	CS511	CS511	CS512	CS512
25mm side support cushions - lime	CS521	CS521	CS522	CS522
25mm side support cushions - blue	CS531	CS531	CS532	CS532
50mm side support cushions - red	CS611	CS611	CS612	CS612
50mm side support cushions - lime	CS621	CS621	CS622	CS622
50mm side support cushions - blue	CS631	CS631	CS632	CS632
25mm + 25mm double cushions - red	JC001	JC001	JC004	JC004
25mm + 25mm double cushions - lime	JC002	JC002	JC005	JC005
25mm + 25mm double cushions - blue	JC003	JC003	JC006	JC006
50mm + 25mm double cushions - red	JC051	JC051	JC054	JC054
50mm + 25mm double cushions - lime	JC052	JC052	JC055	JC055
50mm + 25mm double cushions - blue	JC053	JC053	JC056	JC056
Other accessories				
4 point harness - red	HN211	HN212	HN213	HN214
4 point harness - lime	HN221	HN222	HN223	HN224
4 point harness - blue	HN231	HN232	HN233	HN234



#### Dolly Base

CODE PH101 - PH104 Facilitates manoeuvrability of your Juni chair Available in 4 sizes

Smirthwaite's mobile base for your Juni, opens up a whole new world.

- Manoeuvre from class to class or around the home.
- Slimline and easy to use. •
- Hard wearing wheels. •
- Compliments the style of your Juni.

🔑 Colour Ranges See page 129 for colour options

# juni extras

We work in close collaboration with therapists, parents and children to ensure that our products meet and surpass your expectations. Through your valuable feedback the Juni also has the following optional extras: highly adjustable Juni Table, Juni Hi & Lo Boosters and Juni Hi Lo Base to overcome height issues at home, nursery & school. See all Juni accessories on pages 38 and 39.

### Juni extras to help overcome height issues at home, nursery & school

#### Juni Hi Lo Base

We understand the challenges of the classroom and home environment. Height adjustment is now easy with our Juni Hi Lo Base using the gas assisted lift. The slimline footprint of the base makes this the ideal solution to fit under most classroom desks. So now, you can use your Juni chair together with the Juni Hi Lo Base by simply attaching it to the plate on top of the base; or use the chair independently where height adjustments are not needed.

Only suitable for Juni chairs size 1 & 2.



#### Juni Hi Lo Base technical data

all dimensions in mm unless otherwise stated

Size of Juni	1	2
Seat height from floor	160 - 570	200 - 570
Lower leg length to footrest	160 - 220	200 - 280
Push handle height	500 - 1000	500 - 1000
Base length and width	650 x 520	650 x 520
Max user weight (kg)	30kg	40kg
Product weight (kg)	10.5kg	10.5kg

Colour	1	2
Red footrest	HL111	HL112
Lime footrest	HL121	HL122
Blue footrest	HL131	HL132
Natural footrest	HL141	HL142

# juni extras

#### Juni Table

The Juni table offers two key benefits; the legs are adjustable so your child can work or play at the correct height and the table folds, which allows for easy storage. Available in a variety of colours this is the perfect companion to your favourite Juni chair.



#### Juni table technical data

all dimensions in mm unless otherwise stated

Size	1	2
Height	310-450	400-600
neight	310-430	400-000
Width	700	780
Depth	530	590
Max weight (kg)	60	60
Product weight (kg)	8	10

Colour	de	
Red top	2411	2412
Lime top	2421	2422
Blue top	2431	2432
Natural top	2441	2442

#### Juni Boosters

Our Hi Booster is perfect for the breakfast bar or for feeding your child without crouching or kneeling. Our Lo Booster allows for sitting your child at the dinner table or giving your child extra height.

Hi & Lo Boosters come complete with a black 5-point harness and are also available with castors\*. The Juni Boosters accommodate Juni chair size 1 and 2 only. Please visit our websites for more details.

#### Juni Boosters technical data

all dimensions in mm unless otherwise stated

Booster Type	Lo Booster	Hi Booster
Size of chair on booster	1 & 2	1 & 2
Seat height	670-770	870-970
Footprint open	520 x 520	520 x 640
Folded size	520 x 340 x 700	520 x 420 x 930
Max user weight (kg)	40	40
Product weight (kg)	7	8

Colour			Codes		
Colour	Size 1	Size 2	Size 1	Size 2	
Red	JB111	JB121	JB112	JB122	
Lime	JB211	JB221	JB212	JB222	
Blue	JB311	JB321	JB312	JB322	
Natural	JB411	JB421	JB412	JB422	

## sam

#### Facilitating postural ability

The SAM maintains and controls a symmetrical postural alignment in a stable forward leaning position. Stability is given to all body segments, starting with the pelvis as the 'keystone' of the structure.



#### **Preventing complications**

Contractures, deformity and localised high pressures are frequently associated with the inability to sit independently. The SAM assists in the prevention of these complications by giving the appropriate support and control to the body system. A child presenting with one or more of the following is suitable for the SAM system; sitting ability level 2 - 4 PPAS, athetoid movements, extensor thrust, spasticity, hypotonia or poor head control. designed for a child with little or no ability to sit independently. Modular and highly customisable

#### **Designed by Therapists**

30 years of research, clinical trials and evolution have culminated in the development of this unique seating system. A key part of the system is the forward tilting contoured seat. The 'straddle' not 'saddle' seat encourages anterior tilt of the pelvis to facilitate postural ability and to enhance function and cognitive development.

#### Forward leaning

The forward lean position is one, which has been advocated by many clinical professionals both for the able bodied, and the non-ambulant as that which promotes functional ability. It is the usual position adopted by the able-bodied person when attention to accuracy and efficiency of action is called for.

### Sam is made up by purchasing one of each of the below 1-6 making it highly customisable.

Components	Size 1 Code	Size 2 Code	Size 3 Code	Size 4 Code		
1. anterior support	SP012	SP013	SP014	SP015		
2. work tray	TR012	TR012	TR012	TR012		
3. push handle	PH001	PH001	PH001	PH001		
4. H frame	HF001	HF002	HF003	HF004		
5. contoured seat	SS001	SS002	SS003	SS004		
6. mobile base	MB013	MB013	MB013	MB013		
SAM chair comes with a	SAM chair comes with all of the above as standard.					

Accessories	Size 1 Code	Size 2 Code	Size 3 Code	Size 4 Code
shoulder harness	HN019	HN020	HN021	HN022
tray foam wedge	FM016	FM016	FM016	FM016

### Standard key features



Anterior support



Durable tray



Contoured 'straddle' seat & strap



Mobile base

### SAM technical data all dimensions in mm unless otherwise stated

Size	1	2	3	4
Code	8511	8512	8513	8514
Seat depth	200	230	280	330
Seat width	250	290	370	420
Seat height (with H frame)	280 - 350	280 - 350	280 - 400	300 - 480
Anterior supports (length)	165	195	225	265
Anterior supports (width)	140 - 180	180 - 210	220 - 280	280 - 340
Footboard height from floor	55	55	55	55
Ground clearance	40	40	40	40
Total length inc. tray & handle	920	920	920	920
Width	650	650	650	650
Max user weight (kg) (Re: seat size)	50	60	70	80
Product weight (kg)	39	43	48	52

Colour Ranges See page 129 for colour options

## samba

#### Tailored to special needs

The Samba is a versatile chair; it can cater for a wide array of conditions (from mild to complex) and can have as much or as little posture support as required by your child.

When sitting a child in our chairs we always start at the foundation, this is the pelvis. The Samba's 4-point pelvic strap is a key feature, as it allows us to anchor the pelvis in the correct anterior tilted seated position, this can help with preventing sacral sitting and is so easy to adjust.

#### Promoting postural control

If your child needs a high level of postural control we may recommend the soft cross harness. This harness promotes spine control by stabilising the shoulders, instead of the more traditional approach of using conventional laterals. For greater alignment support the Soft Cross harness can be used in conjunction with the 4-point pelvic strap.

#### A multi-height solution

The Samba provides an impressive seat height range of 295mm. The seat height ranges from 310mm – 605mm, this makes it an ideal solution for children that study, play and live in a multi-height environment.

a versatile seating system with a unique midline support, suitable for mild to complex conditions

New Feature! The Samba is now available on an electric hi-lo base

#### **Understanding posture**

The Samba has an unique approach to managing posture. It does this effectively by using the contours of the seat and backrest, as opposed to hard intervention. The contouring can be tailored to the needs of your child by adding or taking away the foam inserts. The contours in the backrest have a subtle, but effective way of holding your child in a good mid-line position, without the intervention of using fixed laterals.



Colour Ranges
See page 129 for colour options





#### Tilt in space

If your child needs to be hoisted, the Samba can be tilted back, this is to enable a safe and controlled transfer, even if your child extends. The tilt in space is easy to operate by using the safety catch and the lever.



#### Colours

The Samba is now available in our Moxxa range. See page 129 for further details.

#### Samba technical data

all dimensions in mm unless otherwise stated

#### Standard key features



Controlled tilt



4 point pelvic strap



Contoured seat



Height adjustable footrest & sandals

all dimensions in min unless otherwise stated					
Size	1	2	3	4	
Code	8801	8802	8803	8804	
Tilt in space (°)	12 - 25	12 - 25	12 - 25	12 - 25	
Seat height	310 - 605	310 - 605	310 - 605	310 - 605	
Seat depth	180 - 280	245 - 340	300 - 400	375 - 500	
Seat width	300	340	340	390	
Lower leg length to footrest	150 - 170	200 - 250	255 - 335	310 - 460	
Back angle (°)	6 - 18	6 - 18	6 - 18	6 - 18	
Back height	360 - 400	420 - 460	470 - 540	480 - 560	
Armrest height <sup>1</sup>	510 - 880	510 - 880	510 - 880	510 - 880	
Armrest angle (°)	39	39	39	39	
Armrest height adjustment	90	90	9-	90	
Overall chair height <sup>2</sup>	670 - 1005	740 - 1060	790 - 1110	910 - 1240	
Base length and width	650 x 510	650 x 510	650 x 510	650 x 510	
Tray size	580 x 530	625 x 530	625 x 530	675 x 585	
Max user weight (kg)	80	80	80	80	
Product weight (kg)	31	34	35	38	

1 Measured from the floor

2 Measured from the floor to the top edge of the chair back





Soft cross harness CODE HN056 - HN059




Shoulder harness CODE HN027 – HN030 Must be used with the mid line support (sheepskin pad removed to connect to harness)



**Elbow protectors** CODE EL001 Assists in maintaining elbows in a forward position



**Mid line support harness** CODE HN023 - HN026 Comes with sheepskin pad



Swing away lateral supports (pair)<sup>1</sup> CODE HN061 - HN064 (fixed) CODE HN065 - HN068 (flexi) Provides extra trunk support



**Thigh guides<sup>1</sup>** CODE TG004 - TG005 Provides thigh and hip support



Samba style headrest CODE HT014 - HT015 Provides extra head support Can be shaped by adjusting the sides Available in 2 sizes



**Rumba style headrest** CODE HT016 - HT017 Provides extra head support Available in 2 sizes



Flip up footrest<sup>1</sup> CODE FP025 - FP027 Provides foot support and flips up to give clearance for standing transfer Available for sizes 2, 3 and 4

### samba all optional accessories

	Size 1	Size 2	Size 3	Size 4
Lower leg & seat accessories	Code	Code	Code	Code
flip up footrest #		FP025	FP026	FP027
thigh guides	TG004	TG004	TG005	TG005
pommel size 1	PL005	PL005	PL005	PL005
pommel size 2	PL006	PL006	PL006	PL006
elbow protractors	EL001	EL001	EL001	EL001
Tray accessories				
suspension rail	SR003	SR004	SR004	SR005
tray grab rail full width	GB004	GB005	GB005	GB006
Back accessories				
high back	BK148	BK149	BK150	BK151
rigid swing away lateral supports (pair)	HN061	HN062	HN063	HN064
flexi swing away lateral supports (pair)	HN065	HN066	HN067	HN068
soft cross harness	HN056	HN057	HN058	HN059
shoulder harness for the mid-line harness	HN027	HN028	HN029	HN030
mid-line support harness with sheepskin pad	HN023	HN024	HN025	HN026
Head supports/accessories				
whitmyer pro series interface plate	WM001	WM001	WM001	WM001
samba headrest size 1	HT014	HT014	HT014	HT014
samba headrest size 2	HT015	HT015	HT015	HT015
rumba style headrest size 1	HT016	HT016	HT016	HT016
rumba style headrest size 2	HT017	HT017	HT017	HT017

The powered Samba chair comes with 5-piece foam roll kit, 4-point midline pelvic strap, tray, ferndale style sandals, footrest and powered hi-low chassis.

# Must be factory fitted at the time product is ordered





## strato

#### Meeting your childs needs

Every child is different. Strato provides maximum adjustability to meet both the needs of the child and the education environment. Strato's seat, lumbar prompt, armrests and footrest, all provides a wide range of adjustments without the need for tools e.g. the gas assisted height adjustment.

The chair also has an easy to read adjustment indicator to record user settings.

"Strato promotes a secure and stable forward leaning functional posture with an extended rather than flexed spine."

Pauline M Pope FCSP MSc BA SRP

#### **Space Saving**

Strato has been designed with a slim line footprint to ensure it slides neatly under desks and tables. You will be amazed at how much space you can save both in the class and at home.

#### Taking a different angle

Strato is an innovative classroom chair designed for children and young people from 2 years to young adults who are able to get in and out of their chair independently, but require minimal to moderate postural support when seated.

#### Strato seat

The uniquely contoured seat tilts forward to encourage anterior tilt of the pelvis for improved hip stability as well as trunk and lower limb alignment. The design based on the concept of 'straddle' not 'saddle', also aims to enhance function and cognitive development.

**New Feature!** The Strato is now available on an electric hi-lo base

Pictured: child using a Strato on the new electic hi-lo base





#### Standard key features



Pelvic strap



Contoured tilting seat



Height adjustable footrest Size 1 & 2 only



Personal pocket



#### Colours

The standard base is available in the following colour options:

Fizzy Lime - sizes 1 & 2

Black - sizes +2, -3, 3, 4 & 5

#### Strato Technical data

all dimensions in mm unless otherwise stated

The seat is now available in the Dartex fabric range:



Size	1	2	+2	-3	3	4	5
Code (standard)	10041	10042	10243	10343	10043	10044	10045
Electric hi-lo	N/A	N/A	N/A	N/A	10143	10144	10145
Seat depth	220	260	260	300	300	350	400
Seat width	250	290	290	370	370	420	450
Seat height	270 - 400	270 - 400	335 - 435	335 - 435	385 - 525	385 - 525	465 - 635
Seat height (on elecric hi-lo)	N/A	N/A	N/A	N/A	410 - 658	410 - 658	410 - 658
Seat angle (°)	0-15	0-15	0-15	0-15	0-15	0-15	0-15
Distance between arms	240 - 300	300 - 360	300 - 360	370 - 470	370 - 470	420 - 550	440 - 550
Arm rest height	120 - 160	120 -160	120 -160	170 -230	170 -230	170 -230	170 -230
Arm rest angle (°)	+12 to -12						
Seat to footrest height	180 - 280	180 - 280	270 - 350	270 - 350	270 - 350	330 - 420	400 - 500
Footprint	w400 - l490	w400 - l490	w550 - l650	w550 - l650	w550 - l650	w550 - l650	w670 - l660
Max user weight (kg)	40	40	80	80	80	80	90
Product weight (kg)	13	13.5	21.5	21.5	21.5	22	23





**Footrest** (only for sizes 1 & 2) CODE FR042 Provides additional foot support




**Flip up footrest** (only for sizes +2, -3, 3, 4 & 5) CODE FR043, FR144 - FR145 Flips up to give clearance to facilitate standing transfer



**4-point pelvic dynamic strap** CODE ST050 - ST052 Maintains hip position Front dual pull



**Thigh guides** CODE TG006 - TG008 Provides thigh and hip support



**Back with laterals** CODE BK301 - BK302 Provides trunk support



Adjustable armrests (pair) CODE AR001 - AR002 Height and angle adjustable



**Personal pocket** CODE MY001 Ideal for storing small items



**Extension handle1** (only for sizes 1 & 2) CODE PH027 Perfect for pushing the chair Flips down when not required



Handy hooks CODE MY002 Ideal for hanging small items

### strato all optional accessories

Accessories	Size 1 Code	Size 2 Code	Size 3 Code	Size 4 Code	Size 5 Code
user operated brakes #			U0B001	U0B001	U0B001
footrest	FR042	FR042	FR043	FR144	FR145
4 point pelvic dynamic strap	ST050	ST050	ST051	ST051	ST052
thigh guides	TG006	TG006	TG007	TG007	TG008
back with laterals	BK301	BK301	BK302	BK302	BK302
adjustable armrests (pair)	AR001	AR001	AR002	AR002	AR002
personal pocket	MY001	MY001	MY001	MY001	MY001
extension handle	PH027	PH027			
handy hooks	MY002	MY002	MY002	MY002	MY002
non tamper kit	AT001	AT001	AT002	AT002	AT002

Strato comes with pelvic strap, adjustable armrest and footrest. Sizes 1 & 2 come with additional handy hook, extension handle, personal pocket and fixed front castors as standard. Sizes 1 & 2 are available in fizzy lime and sizes +2, -3, 3, 4, 5 are available in black.

# Must be factory fitted at the time the chair is ordered.

**New Feature!** The Strato is now available on an electric hi-lo base



# sunni

#### School canteen chair

Sunni is all about inclusion at meal times at home and school. It gives children the opportunity to eat and socialise with their family and friends instead of eating separately in their own chairs.

#### Working with Cerebra

It has been designed along side the Charity Cerebra. Families with a child who has a brain condition face challenges every day. Just to learn, play, make friends, enjoy and experience the world can feel difficult, sometimes impossible. But we believe challenges can be over come.

Cerebra's vision is that every family that includes a child with a brain condition will have the chance to discover a better life together.

Their mission is to listen to families that include children with brain conditions. They use what they tell them to inspire the best research and innovation. Cerebra helps them put the knowledge into practice so they can discover a better life together. Lunchtime inclusion is very important for a child's social interactions with friends.

#### **Benefits of Sunni**

- Designed to fit most canteen chairs
- Armrests fold away
- Three point harness
- Wipe clean seat pads
- High backrest for taller children
- Easy to transport and maneuvre
- Can be used at home and in school
- Available in four vibrant colours

#### **Optional footrest**

An optional footrest is available to give support to the legs when sitting at the table.






#### Standard key features Sunni




Quick foldaway arms



3 Point harness



32mm Padded seat



Easy to fix brackets

#### Sunni technical data

all dimensions in mm unless otherwise stated

Size	1	1 HB	2	2HB
Seat depth	210	210	258	258
Seat width	226	226	276	276
Back height	253	353	283	408
Armrest height	150	150	175	175
Back angle (°)	96	96	96	96
Max user weight (kg)	15	15	25	25
Product weight (kg)	3	3.5	4	4.5

# zoomi/+

#### Perfectly customisable

With multiple options to cater for a variety of users, Zoomi can be uniquely configured to meet the needs of your child. We have put together 2 simple options:

- Standard Zoomi
- Zoomi +

#### Our standard Zoomi

The standard Zoomi is ideally suited to the classroom and home. Both the seat and footrest can be easily adjusted to the appropriate height and depth, allowing the chair to accommodate your child's needs as they grow. Also comes with lapstrap.

#### Zoomi +

Following collaboration with a number of therapists, we developed Zoomi +. Complete with low back padded cover, armrest, quick release tray, 5-point harness, flat padded seat, slotted footrest and mobile skis, it offers the ideal solution for children who require a little extra postural support and ideal for home use.

#### **Benefits of Zoomi**

- Economical seating solution
- Grows with your child
- Highly adjustable
- Tailored to the needs of your child
- Contemporary design
- Easy to clean
- Stable base with slimline footprint
- Can be used at home and in school
- Available in 3 vibrant colours

Zoomi seating system has been designed to grow with your child from 4mths to young adults



#### Colours

The following colour options apply. No other options are available.





### Zoomi technical data all dimensions in mm unless otherwise stated

customisable

Zoomi	
Height range	110 - 615
Width	450
Depth	550
Back height	260
Back angle (°)	95/100/105
Frame height	810
Max user weight (kg)	85
Product weight (kg)	16

Colour	Zoomi standard	Zoomi +
Red	13011	13012
Lime	13021	13022
Blue	13031	13032


#### Standard key features Zoomi +



Quick release tray



5 Point harness



Padded seat



Mobile skis





**Thigh guides**<sup>1</sup> CODE TG010 - TG012 Provides thigh and hip support Can't be used with the contoured seat



**Child surround<sup>1</sup>** CODE SU001 - SU003 Converts the chair into a high chair Provides safety & support



Armrest<sup>1</sup> CODE AR017 - AR019 Provides arm support Used for the Quick release tray



Mobile skis<sup>1</sup> CODE SK105 - SK107 Easy to move



**Slotted footboard**<sup>1</sup> CODE FB027 - FB029 Can be used with sandals



**Transfer step<sup>1</sup>** CODE TS001 - TS003 Facilitates standing transfer



Low padded backrest<sup>1</sup> CODE BK188 - BK190 Gives higher levels of comfort



**High padded backrest<sup>1</sup>** CODE BK191 - BK193 Gives higher levels of comfort



**Contoured padded seat<sup>1</sup>** CODE SE054 - SE056 Promotes better posture Gives higher levels of comfort

1 Codes vary depending on the colour

# **ZOOMI/+** all optional accessories

	Zoomi	Zoomi+
Accessories	Code	Code
mobile skis - red	SK105	
mobile skis - lime	SK106	
mobile skis - blue	SK107	
slotted footboard - red	FB027	
slotted footboard - lime	FB028	
slotted footboard - blue	FB029	
transfer step - red	TS001	TS001
transfer step - lime	TS002	TS002
transfer step - blue	TS003	TS003
flat padded seat - red	SE051	
flat padded seat - lime	SE052	
flat padded seat - blue	SE053	
contoured padded seat - red	SE054	SE054
contoured padded seat - lime	SE055	SE055
contoured padded seat - blue	SE056	SE056
pommel - red	PL032	PL032
pommel - lime	PL033	PL033
pommel - blue	PL034	PL034
thigh guides - red	TG010**	TG010
thigh guides - lime	TG011**	TG011
thigh guides - blue	TG012**	TG012
child surround - red	SU001	SU001
child surround - lime	SU002	SU002
child surround - blue	SU003	SU003
high padded backrest - red	BK191	BK191
high padded backrest - lime	BK192	BK192
high padded backrest - blue	BK193	BK193
low padded backrest - red	BK188	
low padded backrest - lime	BK189	
low padded backrest - blue	BK190	
armrest - red	AR017	
armrest - lime	AR018	
quick release tray - white	TR104*	

\* Quick release tray must be used with the Armrest accessory \*\* Thigh Guide can only be used with Flat Padded Seat

	Size 1	Size 2	Size 3	Size 4
Harnesses	Code	Code	Code	Code
5-point harness	HN228	HN228	HN228	HN228
4-point harness - red	HN211	HN212	HN213	HN214
4-point harness - lime	HN221	HN222	HN223	HN224
4-point harness - blue	HN231	HN232	HN233	HN234



#### Standard Zoomi

- Frame Low backrest
- Flat laminated seat
- Laminated footboard
- Lap strap

#### Zoomi +

- Frame •
- Low padded backrest •
- Armrest
- Quick release tray
- 5-point harness
- Flat padded seat
- Slotted footboard
- Mobile skis



4-point harness Provides extra trunk support



0

study desk

#### Perfect for school and home

Our range of desks have been designed to fit in to the school and home environment. The contemporary beauty of wood and the quality of the design enables our desks to stand the test of time.

#### **Study Desk**

The Study Desk has been cleverly designed to allow your child to take part in various activities. The desk also contains ample storage space, so books and toys can be hidden away after they have been used. The Study Desk can be used with a variety of chairs, particularly the Heathfield and the Brookfield.

1

quality of the design enables our desks to stand the test of time

6

#### **Personal Tilt Desk**

The Personal Tilt Desk is packed with additional features; the tilt functionality can transform the desk and allow your child to work on a variety of activities. The Personal Tilt Desk features a cut out and is highly adjustable, allowing easy access for a variety of chairs, including wheel chairs.

### personal tilt desk

Study Desk technical data all dimensions in mm

Code	Size	Height range	Width	Depth	Max weight (kg)	Product weight (kg)
6967	1	345-520	450	600	80	19
6968	2	520-820	550	750	80	19

#### Personal Tilt Desk technical data

all dimensions in mm

Code	Size	Туре	Height range	Depth	Width	Cut-out	Max weight (kg)	Product weight (kg)
6894	1	static	465-715	600	685	410	80	15
6895	1	mobile	540-790	600	685	410	80	15
6896	2	static	465-715	600	805	410	80	16
6897	2	mobile	540-790	600	805	410	80	16

# hi-lo desk

#### **Quick Height Adjusting Desks**

Our range of desks have been designed to fit into the school environment with larger sized desk tops for dynamic learning.

Each of the desks have a modern metal mechanism with a turn handle to easily change the height of the table to the desired height, ideal when there are multiple people having use of the table. Each top has a sliding bottom extension to secure pens and papers from sliding off the desk when they are being used in a tilted position.

Our desks can be used with a variety of chairs and can be made to match the colour of our Juni chairs. designed to fit into the school environment with larger sized desk tops for dynamic learning

#### Soft Close Tilting Desks

The hi-lo Deluxe Tilt Desk has a metal tilting mechanism and includes soft close hinges.

Adjust the height quickly with a simple turn handle.

#### Hi-lo fixed top











Deluxe soft close hinges

Pen stop







hi-lo fixed top all dimensions in mm unless otherwise stated, price for standard natural wood top

Code	Height range	Width	Depth	Max weight (kg)	Product weight (kg)
2500	470 - 610	900	600	50	40
2501 (with castors)	545 - 685	900	600	50	40
2504	470 - 610	1200	600	50	45
2505 (with castors)	545 - 685	1200	600	50	45

hi-lo deluxe tilting top all dimensions in mm unless otherwise stated, price for standard natural wood top

Code	Height range	Width	Depth	Max weight (kg)	Product weight (kg)
2502	470 - 610	900	600	50	40
2503 (with castors)	545 - 685	900	600	50	40
2506	470 - 610	1200	600	50	45
2507 (with castors)	545 - 685	1200	600	50	45

# tables

#### **Activity Table**

Our Activity Table is an ideal height adjustable table for younger children at nursery, school and home. The steel legs can be adjusted in height to ensure good seating posture of your child and can easily be folded for storage.

### range of tables and designs to suit most needs & requirments

#### Connectability

Our Connect range of rectangular and triangular tables have been designed to encourage good posture when your child is seated. All of the tables are adjustable in height and are extremely functional. They can be arranged into modular groups using rectangular and triangular configurations. Our Connect Tables meet a variety of different classroom needs to ensure an inclusive environment for children.



#### Nest of tables

#### CODE 2445

We understand that storage space is often at a premium. Our Work 'n' Play Tables have been designed to combat storage issues. Each pack comes with 4 different size tables and a mobile base. The tables can be used separately or in conjunction with each other. Why not use the size 4 table as a work table, the size 3 as a stool and the size 1 as a footrest?



#### Nest of tables - Code 2445

all dimensions in mm, includes each table

Size	Height	Width	Depth	Max weight (kg)	Product weight (kg)
1	110	355	265	80	4
2	170	460	320	80	6
3	290	565	375	80	8
4	450	720	460	80	10





connect rectangular table

#### Connect Rectangular Table technical data

all dime	ensions	in	mm	

Code	Size	Height range	Width	Depth	Max weight (kg)	Product weight (kg)
2311	1	350-450	800	585	80	12
2312	2	425-575	800	585	80	12
2313	3	525-700	800	585	80	12

### Connect Triangular Table technical data all dimensions in mm

Code	Size	Height range	Width	Depth	Max weight (kg)	Product weight (kg)
2361	1	350-450	1170	830	80	12
2362	2	425-575	1170	830	80	12
2363	3	525-700	1170	830	80	12

#### Activity Table technical data

Ill	dimensi	ons in	n mm	

Code	Size	Height range	Width	Depth	Max weight (kg)	Product weight (kg)
2251	1	385-595	750	600	80	12
2252	2	555-765	750	600	80	12

# enchancing lives...

## harnesses

#### Added support

All of our harnesses provide additional support to give your child maximum benefit from their chosen equipment.

#### Easy to adjust

Our harnesses can be easily adjusted to accommodate your child's needs and growth.

#### **Postural benefits**

The harness helps to maintain postural alignment in the upper body, which helps to promote functions in the upper limbs.

#### samba and hardrock harnesses

A choice of harnesses to ensure that your child maintains postural alignment.



**Soft cross harness** CODE HN056 – HN059



Shoulder harness for the mid-line harness CODE HN027 - HN030



Mid-line support harness with sheepskin pad CODE HN023 - HN026

### heathfield, brookfield and combi harnesses



**Teenage harness** CODE HN051 – HN052 Available in 2 sizes



**Jacket** (padded with zip) CODE HN042 – HN044 Available in 3 sizes



**Butterfly harness** CODE HN049 Available in 1 size



**4-point harness** CODE HN001 – HN004 Available in 4 sizes for the Heathfield and Combi

CODE HN002 – HN004 Available in 3 sizes for Brookfield



**Bib harness** (padded) CODE HN045 - HN047 Available in 3 sizes



Waistcoat harness CODE HN009 – HN011 (Heathfield/Brookfield) CODE HN053 – HN055 Available in 3 sizes



**Groin harness** CODE HN039 – HN041 Available in 3 sizes

### sandals Feet support

Children's feet also require additional support to help maintain the position of their hips. Feet support enhances good balance and enables freedom of movement in the upper body.



Ferndale sandals (pair) CODE SL001 - SL004 Available in 4 sizes



Cocoa sandals (pair) CODE SL045, SL047,

SL049, SL051 Velcro fixing only Available in 4 sizes



Sandal raisers (pair)<sup>3</sup>

CODE SL055 - SL069 Available in 5 sizes & 3 heights



Cocoon sandals (pair) – velcro<sup>1</sup>

CODE (standard) SL005, SL007, SL009, SL011, SL013 (narrow) SL017, SL019, SL021, SL023



Soft insoles (pair) Cocoon

CODE (standard) SL025 SL029 (narrow) SL030 SL034



Cocoon sandal – ski buckles (pair)<sup>1</sup>

CODE (standard) SL006, SL008, SL010, SL012, SL014 (narrow) SL018, SL020, SL022, SL024



Sheepskin liners (pair) Cocoon<sup>2</sup> CODE (standard) SL035 SL039 (narrow) SL040 SL044



Battery extras CR001 and BP003 can be used for the following products:

- Samba
- Whirl
- Supro



Spare battery charger CODE CR001



Spare battery pack with control box CODE BP003



Sandal step wedges (pair) CODE SL053 - SL054 Available in sizes 1 & 2



Heel huggies (pair)<sup>4</sup> CODE HH001 - HH005 Available in 5 sizes



Charging station for mobi changers

CODE CB008 (wall charger and battery kit) CODE BP005 (battery only)

1 Narrow width only available in 4 sizes

2 Only available at time of order for Cocoon sandals 3 Available in three heights 12mm, 18mm & 24mm

4 Heel huggies plate may be required for some applications